The Power of a Single Platform.

Data. Analytics. Decisions. Actions.



Rosslyn Data Technologies plc

Rosslyn Data Technologies plc Annual report and accounts 2015






Solving the big data challenge

Rosslyn Data Technologies helps organisations create new value from previously inaccessible data. Rosslyn's patented technology has been designed specifically for business users to easily access complex data and turn it into meaningful information via the RAPid Big Data Cloud Analytics Platform.

The Group services its global list of clients from its headquarters in London, with US offices in Chicago, Denver and New York City.





Highlights

Operational and strategic highlights

- Strategic partnership with a Big Four Consultancy which has been revenue generating from the outset and the pipeline is growing
- Strategic wins with Coca-Cola Hellenic, CEVA Logistics and a global defence manufacturer
- Total client numbers up by over 50%
- Key hires made in the UK and the US, delivering operational scalability

Financial highlights

- Group revenues up 37% to £2,826,034 (2014: £2,066,041)
- Adjusted EBITDA* loss of £3,468,439 (2014: £2,516,741)
- Loss before tax of £3,478,221 (2014: £3,111,733)
- Net cash at 30 April 2015 of £4,712,730 (2014: £8,819,458)
- Subscription revenue remains strong
- Tight financial and operational management delivered a lower cash burn and loss than management expected
- * Adjustment for share-based payment as shown within the Financial review.

+36.8%

Group revenues up 37% to £2,826,034

+50.4%

Total client numbers up by over 50%

Chairman's statement **Page 04**

Business model Page 06

Overview

- **IFC** About us
- 01 Highlights
- 02 At a glance
- 04 Chairman's statement
- 05 Chief Executive Officer's statement

Strategic report

- 06 Our business model
- 08 Our strategy
- 09 Key risks
- 11 Key performance indicators
- 12 Financial review

Corporate governance

- **14** Board of Directors
- 16 Directors' report
- 18 Statement of Directors' responsibilities
- **19** Corporate governance report
- 21 Remuneration report

Financial statements

- 24 Independent auditor's report
- **25** Consolidated statement of comprehensive income
- **26** Consolidated statement of financial position
- 27 Consolidated statement of changes in equity
- 28 Consolidated statement of cash flows
- 29 Notes to the consolidated financial statements
- 45 Independent auditor's report
- 46 Company balance sheet
- **47** Company reconciliation of movements in shareholders' funds
- **48** Notes to the Company's financial statements
- 52 Notice of Annual General Meeting
- **53** Explanatory notes to the Annual General Meeting notice
- **56** Shareholder information



Visit our website to find out more about the products and services we offer at **www.rosslyndatatechnologies.com**

At a glance

We enable organisations of all sizes to easily access and turn complex data into meaningful information to support smarter decisions.

About RAPid

The Group's founding management team has spent over five years developing and commercialising the Group's data discovery platform, **RAPid**.

Big data benefits

Embracing the intelligent concept of "Fail fast, succeed faster," Rosslyn Analytics' award-winning RAPid Cloud Data Platform empowers you to:

1. RAPid extracts, combines and synchronises data from hundreds of sources.



2. RAPid then transforms and enriches this data providing the user with tools to build charts, tables and apps in order to visualise the information.



Integrate



Cleanse



M

Analyze







BI Apps

Accelerate time to value from



Reduce IT infrastructure costs and improve agility by taking big data projects into the cloud

months to days by automating manual data processes



Quickly integrate semi-structured and unstructured data without the need to code



Empower business users to improve the quality and relevancy of data in real time



Accelerate the development, testing and deployment of big data analytical applications



Generate a faster return-on-investment on your existing big data assets

3. This is all performed over a secure cloud internet connection, giving access to the data from wherever you are.



Our technology

RAPid is built to accommodate data in all shapes and sizes, to support any analytics project.



Relational Database

Rosslyn Analytics has developed an advanced, highly optimized relational database built on Microsoft SQL Server that provides unrivalled performance and scalability for the largest and most demanding analytic workloads.



Infrastructure-as-a-Service Cloud Solutions

RAPid provides organisations with an Infrastructure-as—a-Service running on Azure, enabling clients to host applications on the platform.



Data Storage Technologies

RAPid features cutting-edge NoSQL technologies such as Redis, Hadoop, MongoDB and ElasticSearch to power the staging, enrichment and caching of high volumes of data.

Our markets

As data analysis becomes more mainstream, the Directors believe that every business that wishes to pursue data-driven decisions, at scale, will need to develop cost-effective analytical capabilities and processes.

According to the MarketsandMarkets study in 2013 more than 13% of companies have cloud analytics and Business Intelligence (BI) solutions and this is expected to reach 50% by 2018. The cloud BI market is growing rapidly as compared to traditional on-premise BI solutions driven by significant growth in the amount of internal and external data.

These solutions are more flexible than traditional IT systems, reducing deployment time, requiring less storage space and having a high processing capacity. Both small and large enterprises are major adopters of cloud analytics services and the Directors expect this trend to continue for the next few years.

The overall cloud analytics market stands with a total revenue of \$7.5bn in 2015, and is expected to grow to \$23.1bn at a compound annual growth rate (CAGR) of 25.1% from 2015 to 2020.

The growth in data is well documented with the majority of industry analysts pointing towards exponential growth in consumer, M2M, mobile and enterprise data while industry players are basing their business models on 5–10x growth in volume of data over the next five years.

The Directors believe that the enterprise user base is increasingly recognising the return on investment from analysing their data.

IDC estimates that around a third of data by 2020 will be "useful data if tagged and analysed". This equates to approximately 13,000 exabytes compared with total big data today of approximately 5,000 exabytes.

13%

13% of companies who are utilising cloud analytics

This figure is expected to grow to 50% by 2018.

\$7.5bn

Cloud analytics market revenue

This figure is expected to grow to \$23.1bn at a compound annual growth rate of 25.1% from 2015 to 2020.

1/3

The amount of useful data by 2020

This equates to approximately 13,000 exabytes compared to today with approximately 5,000 exabytes.

Chairman's statement



Rosslyn Analytics is a fine example of British innovation. From its inception, Rosslyn Analytics wasn't just one of the early originators of cloud-based analytics delivered as a service."

Results

The financial year to 30 April 2015 was the first full year as a public company for Rosslyn Data Technologies plc after the listing on AIM in April 2014. I am delighted with the progress we have made in the year. Our task this year has been to deploy a significant element of the IPO funds into the business to allow a transformation to profitability and organic cash generation to take place. This task is not yet complete and there is further work to do in 2015–16 to achieve our goals but we have made a strong start.

Group revenue increased by 37% to £2.8m (2014: £2.1m). The second half of the year saw a growth rate of 50% on a year-on-year basis. As we have deployed funds into an enlarged product development team and sales and marketing we have seen an increase in losses at the EBITDA level. In 2015 the losses increased to £3.4m (2014: £2.8m before exceptional items). This was somewhat less than we anticipated at the start of the year.

We ended the year with net cash balances of £4.7m (2014: £8.8m). The consumption of cash is largely accounted for by the losses in the period and paying the remaining outstanding fees associated with the IPO. The Board believes that we have adequate cash resources to take the Group through to break-even and cash generation.

Strategy

The Group's strategy remains unchanged from the time of our listing. We are committed to growing revenues through a dual-track strategy of direct sales and working with partners. The Group's relationship with Xerox goes back to 2013. Our relationship continues to grow and we have confidence that this relationship will continue to flourish. They remain our single largest customer.

During the year we established a new partnership relationship with PricewaterhouseCoopers. This relationship is developing in an encouraging manner and I look forward to reporting on further progress next year. As a result of this relationship PricewaterhouseCoopers LLP stood down as auditors during the year. They took up their appointment in 2013 and acted as reporting accountants during our listing process and as auditors for the financial years 2013 and 2014. I would like to thank them on behalf of all shareholders for their help, support and objectivity. Grant Thornton UK LLP has replaced PricewaterhouseCoopers LLP (PwC) as auditors and we look forward to working with them.

Our direct sales operation has also had a successful year. We have had a number of notable wins in all the regions in which we operate – the UK, Continental Europe and the US. We are particularly excited by the opportunities we are discovering in North America in the education field. In January we signed a five year agreement with the Florida State University Board of Trustees to provide data analytics services to twelve universities in Florida. We are hopeful that we can continue to expand our footprint in this sector in the months ahead.

Board changes

I am delighted to welcome Roger Bullen to the Rosslyn family as a Director of the Company. He takes up his post as Chief Financial Officer on 1 October 2015. He has served with distinction as International Finance and Operations Director at Navigant and his operational experience will be extremely valuable to us as the business grows and develops. He replaces Francis Reid, who announced his departure in May. We are sorry to lose him and wish him well in the future. He has worked with Roger to establish a smooth handover. The Board would like to express its thanks to Francis for all his contribution to the Group's development and particularly in steering the IPO process.

Our staff

Our business would be nothing without our imaginative and hard-working staff. From the development team to the client support staff, it is an end-to-end effort. Each role is critical to our continued success. On behalf of the Board I would like to thank all of them for their outstanding efforts in the last year and look forward to working with them in the current year.

Outlook

I look forward with confidence to the 2015–16 financial year. We are seeing accelerated traction within our Direct Sales, with our clients investing in the benefits our innovative products are bringing to an extremely competitive market.

I am exceptionally pleased with the progress we have made within our Partnership strategy. Recent announcements from our Partners demonstrate the high regard major players within the industry hold Rosslyn and the RAPid technology platform. Converting these partnerships into healthy revenue streams is key for our growth and our future, but I am optimistic that these partnerships will deliver the results the Company and our shareholders deserve.

John O'Hara

Chairman

16 September 2015

Chief Executive Officer's statement



I look forward with confidence to the 2015–16 financial year. We are seeing the benefits from the investments that we have made and the product suite is becoming extremely competitive in the market."

2014–15 was our first full year as an AIM listed company and we have been able to make the significant investments required in developing our product suite on the RAPid platform and increasing our sales and marketing capabilities. Recruitment of quality software engineers and sales people with the requisite knowledge and experience was a challenge but we added 13 highly skilled members to the team.

Revenues increased by a healthy 37% to £2.8m in the year with the majority coming from our direct sales team. We are starting to see considerable traction through the partnership route we adopted last year and we have developed a number of new partnership agreements. Some are more advanced than others, and not all will develop into material revenue streams, but the Board believes that this diversification of the revenue stream is important to attaining our strategic targets and will enable us to reduce the cost of client acquisition whilst accelerating our route to market.

Our gross margin remains strong at a healthy 84.3%, up by 1.2% from last year, and this trend is likely to continue as our revenues increase. I am also confident that our cash position is strong enough to see us through to positive cash flow.

Since the year end we have signed a series of new contracts. Notable amongst this new business are the contracts with our partners, which have brought a highly diversified client base and provide us with excellent opportunities to demonstrate the value of the RAPid platform to our partners' clients.

I look forward with confidence to the 2015–16 financial year. We are seeing the benefits from the investments that we have made and the product suite is becoming extremely competitive in the market.

The long-term nature of our contracts means the full effect of our investments will be with us for years to come.

I would like to join John O'Hara in thanking our employees, without whom none of this would be possible.

Charlie Clark

Chief Executive Officer 16 September 2015

Our business model

We have a history of **RAPid** delivery and seek to provide a high return on investment for clients. Our business model offers a strong recurring revenue stream, customer attrition is low and we believe the demand is growing.

Our product offering



Data extraction

The RAPid platform enables clients to collect data from multiple data sources. In a situation where data is being pulled from multiple sources, the Group's RAPid extraction technologies and services are able to simultaneously extract and integrate data regardless of its format.



Data cleansing

Key source data, such as names and addresses, is often inaccurate due to misspelling, poor data input, duplication and missing fields and therefore of minimal value for any analytics project. The data cleansing technology within the RAPid platform enables the user to drill into the source data through the process of data mining and to then retag such items to enable greater consistency.



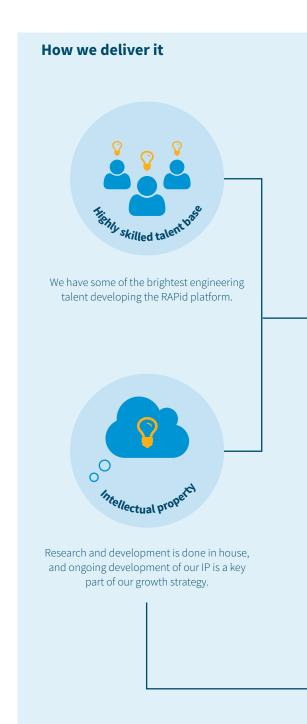
Data enrichment

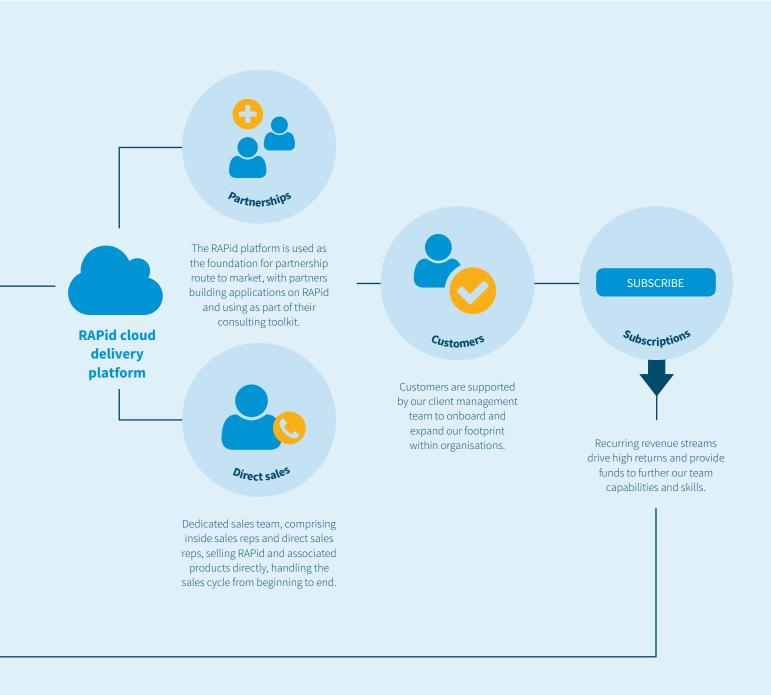
Data that is currently analysed in a traditional analytical environment lacks contextual information and therefore provides a shallow perspective on performance, risk and opportunity. This provides the Group's customers with a deeper, more dynamic and valuable insight into the business opportunities through the creation of an information network.



Visualisation

Data visualisation products make data more understandable for the end user. This is particularly useful when vast data sets are being utilised.





Our strategy

The Directors believe the Group is well positioned to pursue its growth strategy through five key initiatives.



New customer acquisitions in existing markets

Building on its reputation with existing customers, the Group plans to follow a more aggressive sales and marketing strategy through an increased sales force and enhanced branding within the geographies and industries in which it currently operates.



Growth within the existing client base

Typical customer engagements for the Group start in one division of a client organisation, thereby enabling the Group to leverage this reference point into other departments and workstreams in large multinationals. The Group has a "land and expand" strategy to win initial projects and grow the number of contracts for each customer.



Partnerships

The Directors believe that a broadly based set of partnerships provides a diversified route to market. These partnership arrangements allow revenue to grow more quickly than through direct sales alone.



Product development

The Directors intend to develop the Group's existing technologies by focusing on self-service, integration, cleansing and data enrichment.



Geographic expansion

The Group intends to expand into further geographies by adding further customers and partners in different territories.

Key risks

Risk

Description

Mitigation

Dependence on key executives and technical personnel

The Group's future success depends on its senior management, senior sales and marketing executives and key technical staff. The Group has entered into contractual agreements with these staff members but their continued employment cannot be guaranteed. Failure to retain these staff members may adversely affect the performance and profitability of the Group. It is possible that key staff members may join competitors or establish competitor businesses in their own right.

The Group continues to invest in improving HR in order to ensure good recruitment and onboarding of new employees. Training is provided as needed within the Group to allow employees to develop the necessary skills for their changing roles. Share options are available to incentivise key staff.

Technical change

The Group is involved in the provision of software services. The software industry is in the process of continuous change and development, reflecting technical developments and changing customer requirements. These changes may adversely impact the Group's prospects.

The Group continues to invest significant resources in research and development into the RAPid platform. The Board believes that constantly evolving the product offering best protects the Group against technological change.

Reliance on key systems

The Group's reliance on certain key systems and technologies for its continuing operations exposes the Group to significant risk as the systems are vulnerable to interruption and damage. The interruption and damage of the Group's systems may be due to events beyond the control of the Group; these events include, but are not limited to, natural disasters, telecommunications failures, power losses, computer viruses and terrorist attacks. Downtime arising from such events may have a material detrimental effect upon the Group's performance and profitability.

The Group maintains disaster recovery plans. These are designed to allow the business to function properly against many foreseeable events. However, certain events are beyond the management's ability to build cost-effective solutions. Acts of terrorism and total loss of the internet fall into these categories. Management recognises the Group's exposure to key systems and seeks to minimise its risk on a cost-realistic basis.

Customer risk

The Group invests in functions and processes to service customers in an appropriate manner, with a view to achieving high customer retention rates. The anticipated rapid expansion of the Group may place strains upon these functions and processes. There can be no guarantee that the Group will be able to achieve 100% retention rates.

The Board recognises that customer care is a very important attribute to business in the service sector. Clients are supported by the customer support team. The Board regards customer satisfaction and low churn as important signals. Nevertheless some client turnover can be expected for reasons which do not necessarily reflect poor service. Change of control of a customer, as an example, may give rise to different supplier choices.

Key risks continued

Risk

Description

Mitigation

Competition risk

The sector in which the Group operates is competitive and there can be no certainty that the Group will be able to achieve the market penetration it seeks. There can be no guarantee that Group's current competitors or new entrants to the market will not bring superior technologies, products or services to the market. The possibility of similar products and services at a lower price may also be offered to the market. Any of these events may have an adverse effect on the Group.

The Group sees a competitive market environment as an opportunity as much as a threat. Investment in people, systems and products represents the best defence in a competitive marketplace and the Board continues to invest in all these areas.

Product risk

The Group supplies sophisticated and complex computer software to its customers. These products when first introduced, or enhanced, may contain undetected defects that may fail to meet customers' performance expectations or requirements. Such failures may damage the Group's reputation and lead to an adverse effect on the Group's business and financial performance.

Products and new releases are rolled out to the market, after extensive internal testing, in a progressive manner. The Group seeks to release fully functional products but the nature of software includes a risk of unidentified bugs existing in the system. The Group is capable of rolling back to previous versions of software if absolutely necessary.

Political, economic and legislative risks

The Group may be adversely impacted by developments in the political, economic and regulatory environment in which the Group operates. Such risks include, but are not limited to, expropriation, nationalisation, inflation, deflation, changes in interest rates, changes in tax rates and regimes and currency exchange controls.

A general deterioration in the economic climate in any of the markets in which the Group operates may impact the demand for the Group's products and services. Such changes in demand may cause an adverse impact on the Group's performance. It is not always possible to foresee the impact of legislative or regulatory change. These changes may also have an adverse impact on the Group's financial performance.

The Group operates in a diverse range of markets, which offers some regional diversification but many macroeconomic factors and legislative events are beyond the control of the Board.

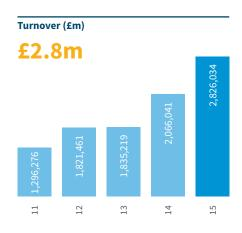
Currency and foreign exchange risk

The Group operates in the UK, Continental Europe and the US and is therefore exposed to foreign exchange risk. Foreign exchange risk arises on sales and purchases made in foreign currencies and on recognised assets and liabilities in foreign operations.

The Group incurs costs in US dollars which offset US dollar revenues. This minimises the revenue account impact. The Group generates euro revenues with minimal euro costs. Euro balances are converted to functional currencies, as required, on a regular basis to avoid adverse currency impacts.

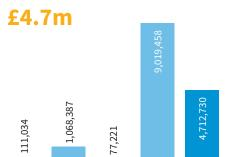
Strategic reportKey performance indicators

Our performance indicators are in line with our strategy to develop and grow the Company.









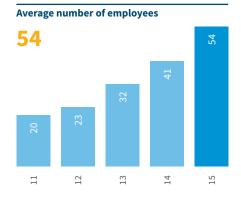
15

11

14

12

Year-end cash and cash equivalents (£m)



²⁰¹² was a 13-month trading period; twelve-month annualised figures are shown for comparative purposes.

Financial review

Summary

Revenue

Group revenues increased by 37% to £2,826,034 (2014: £2,066,041). Proceeds from the IPO in April 2014 were deployed progressively during the year. First half revenue was £1,250,770 (2014: £1,019,411), a growth rate of 23%. Second half revenues were £1,575,264 (2014: £1,046,630), an increase of 50%. On a sequential basis, half-on-half revenues grew in H2 2015 by 26% on those of H1 2015. Management is encouraged by this progressive acceleration of revenue delivery.

The payback from investing funds into the business takes time and management expects this payback to continue into the current year, and beyond, as the investment into sales and marketing bears fruit. The investment into product development will yield market-ready services to drive further revenue growth; payback here will take longer but should drive incremental returns. The second half growth rate compares a period before the IPO funds were received with a period when the investments in sales and marketing had a chance to start to pay back. The growth rate of over 50% is an encouraging start.

On a regional basis the US revenues of £800,116 (2014: £172,452) now represent some 28% of Group revenues. This has been achieved following a number of material client wins in the last twelve months, perhaps most notably a US\$1m five year contract with the Florida State University Board of Trustees. The board represents twelve universities in Florida and Rosslyn Analytics, Inc. provides data analytics services to the group. In 2014 the recorded US revenues were £172,452. This represented sales in the final quarter of 2013–14 by Rosslyn Analytics, Inc. Prior to this the final quarter sales to the US had been treated as exports from the UK. The underlying increase in US sales was over 50% in 2014–15.

The apparent increase in UK revenues was 7% £2,025,918 (2014: £1,893,589). This understates the true performance due to the reclassification of UK exports to US domestic sales. The underlying increase was over 20%.

In the second half of the year we entered into a new relationship with the consulting arm of PwC. This partnership arrangement is proving beneficial to both parties and we look forward to the relationship growing in strength in the coming year. The Xerox partnership continues to develop and we look forward to an expanding relationship in the current year. Management believes that partnerships are an important route to the development of the Rosslyn Group and will continue to explore this route to market. Not all of the relationships will necessarily be successful but experience shows that partners can support the development of Rosslyn's data analytics business.

Gross margin

The gross margin percentage increased from 83.1% in 2014 to 84.3% in 2015. This upward trend reflects two factors. First, there is a factor of operational gearing as an element of storage costs is fixed and, second, in April 2015 the UK business switched storage supplier to Microsoft's Azure platform, following the end of a three year arrangement in the UK. This switch is expected to progressively improve gross margins during 2015–16 as the full year effect kicks in.

EBITDA

On a pre-exceptional basis (2014 included exceptional costs of £223,460) the EBITDA loss increased by 20% to £3,427,456 (2014: £2,845,741). This reflected the investment made into the business from the IPO proceeds to support both sales and marketing and product development. Both the increased investment and expanded EBITDA loss were anticipated events at the time of the IPO.

Exceptional items

There were no exceptional items in the year (2014: £223,460). Last year the Group incurred settlement and legal costs in relation to an employee-related matter. As was stated at the time, the matter was resolved and no further costs are expected.

Other income

The group received £128,948 (2014: £34,615) of other income from an R&D grant. This income is incremental to the tax credits receivable under corporation tax and represents a one-off grant won under a competitive process. The income in 2014 represents income from one quarter. There is likely to be a final quarter of revenue in 2015–16. At this point the grant will be exhausted. At the present time the Group has not entered, or qualified, for a further grant but this is kept under constant review. The Board will submit grant applications where it sees an appropriate benefit. In virtually all cases these grants are competitive and no guarantee can be made as to the likely success of such applications.

Depreciation, amortisation and impairments

The accounting policy for website capitalisation was reviewed in the year. The policy in force at the start of the year was that website costs were capitalised and amortised over a two year period. The commercial need to constantly update the Group's website means that a more appropriate policy is to expense costs as incurred. Messaging needs to be updated frequently; a message from as little as twelve months ago could easily be obsolete. The existing website was fully amortised in the year and incremental costs have been expensed.

Whilst the absolute amount is not large there was an increase in depreciation during the year. The current year charge was £60,045 (2014: £37,829). This reflects an investment into technology to support the development team and to reflect provision of IT equipment more generally over a larger workforce. Such a step change is not envisaged in the current year.

Loss before income tax

The loss before income tax for the year was £3,478,221 (2014: £3,111,733). This represents an increased loss of 12%. Excluding the exceptional item in 2014, the increase was 20%, very much in line with the change in pre-exceptional EBITDA.

Cash flow and funds

The Group ended the year with cash balances of £4,712,730 (2014: £9,019,458). Total cash utilisation in the period was £4,306,728. There were two main uses of cash in the year: the repayment of a £200,000 loan taken out prior to listing in April 2014 and the payment of outstanding fees relating to the listing on 29 April 2014. These fees in aggregate were approximately £1,332,712. The overwhelming proportion related to a payment to the reporting accountant. Whilst there were a number of other minor items, the balance is accounted for by changes in working capital. Trade creditors and other payables have declined. This reflects a return to normalised payment terms to suppliers who supported the business ahead of the listing and, the issue of new shares. Trade and other receivables have expanded, reflecting increased activity levels at the revenue level.

At the year end deferred revenue was £681,873 (2014: £522,142). This represents an increase of 31%. The main changes in the year relate to a running down of the deferred revenue from Xerox and the signing of the contract with the Florida State University Board of Trustees. Xerox made an initial payment to Rosslyn in early 2013 on entering into the partnership arrangement. These funds had been materially exhausted by April 2015.

Investment into fixed assets in the year to 30 April 2015 was £151,776 (2014: £23,678). This step change reflected a level of catch-up investment across the Group and the provision of appropriate technology to the expanded development team to allow testing in a separate environment.

By order of the Board

Charles Clark Chief Executive Officer16 September 2015

Board of Directors



John O'Hara Chairman

John has more than 30 years of experience in the high-tech industry, having held senior positions with some of the world's biggest companies including Lotus, IBM, Microsoft and, more recently, Pitney Bowes.

As president of Pitney Bowes Software and a corporate officer of Pitney Bowes, John has led global expansion initiatives and was responsible for a number of strategic acquisitions across the UK, Europe and Australia. He has previously worked for Microsoft UK as general manager, and Enterprise and Partner Group, where he was responsible for more than \$1bn in revenue, and has held senior roles at IBM, Pivotal Corporation and Lotus Development Group.

John has a Bachelor of Science (Hons) degree in chemistry from the University of Wales Institute of Science and Technology and a Master of Science degree from the University of Manchester.



Charles ClarkChief Executive Officer

Charlie is a highly experienced and well regarded senior executive. He co-founded Rosslyn Analytics Ltd and, prior to this, was an investment banker.

Charlie has extensive experience of working with fast-growing companies and the capital markets.

Consistently recognised as a pioneer and leader in cloud analytics, and for his leadership in establishing Rosslyn Analytics, Charlie is also a prolific writer and speaker on the subjects of data management and cloud analytics.

Charlie served with the British Army during Desert Storm and holds an MBA from City University Business School, London. He is a Fellow of the Securities Institute and is an Accredited Associate of the Institute for Independent Business.



Hugh Cox Chief Data Officer

Hugh co-founded Rosslyn Analytics Ltd with Charlie Clark. Hugh is a recognised expert in helping public and private sector organisations tackle business issues through technologies including cloud computing, data management and analytics.

Hugh has authored and spoken extensively on the subject of data analysis, with particular focus on fraud prevention and detection, through the deployment of cloud-based analytics platforms.

Prior to establishing Rosslyn Analytics, Hugh held senior positions with COO Investments (EMEA) and Citigroup Private Bank. He also worked for Perot Systems, J.P. Morgan and Logica.

After leaving the British Army, Hugh gained a Bachelor of Science in computer science and an MBA from City University Business School, London.



Jeff SweetmanChief Operating Officer

Jeff has over 15 years' experience in building and deploying enterprise solutions for global organisations, holding senior positions within FileNet, IBM, Oracle, PeopleSoft and J.D. Edwards, as well as helping to grow a start-up within the Microsoft Dynamics channel.

Having lived and worked in Africa, Asia Pacific, Europe and the US, Jeff has a deep understanding of the complex multinational environments within which global organisations need to deploy solutions, as well as experience across ERP, e-procurement, business intelligence and the Software as a Service (SaaS) marketplace.

Jeff has a degree from Loughborough University and an MBA from London Business School.



Francis ReidChief Financial Officer

Francis has more than 20 years of financial, executive leadership and operational management experience in emerging growth companies and financial institutions including investment banking and pension fund management.

Francis has previously held senior roles with UBS Investment Bank and Gartmore Investment Management and, more recently, maintained the position of chief financial officer at Seadragon Offshore, a privately owned offshore drilling and rig construction company.

A qualified Chartered Accountant, Francis holds a Bachelor of Arts degree in economics and public administration from London University.

Francis stepped down as a Director of the Company on 31 July 2015.



Bernard Quinn

Non-Executive Director

Barney has over 30 years' experience with application software IT companies and has successfully introduced two UK companies to North America. For 13 years, Barney was a main board director of Sherwood International plc, a provider of software and services to the insurance industry – a key achievement was establishing and running the Sherwood North American operation for three years.

Barney is currently a non-executive director of Workplace Systems, having previously been CEO, completing an MBO in 2011 with the help of LDC, taking the company private after many years on AIM. He is non-executive chairman of Clearstar Inc., an AIM listed company based in Atlanta.

He has also worked with private equity companies and has investments in Voyage Design, a creative company, and Parago Ltd, an asset management software company.



Edward Stacey

Non-Executive Director

Ed has been active in technology venture capital for over 15 years. He was one of the first investors in Autonomy in 1996 and has been instrumental in a number of UK technology companies achieving success.

His current venture fund, IQ Capital, has made three successful cash exits to date, to Google, Apple and Beckton Dickinson. IQ Capital is a shareholder of the company and has been a shareholder in Rosslyn Analytics Ltd and, subsequently, in Rosslyn Data Technologies plc since 2010.



Roger Bullen

Chief Finance and Operating Officer (from 1 October 2015)

Roger has more than 20 years of finance, executive and operational leadership experience in technology-based companies, including start-ups, large caps and consulting firms. Roger's experience covers working with national, US and global companies.

Roger recently held senior roles with Navigant Consulting Inc. as head of the international division and Sapient Inc. as VP international finance. He has also worked with private equity companies and been successful in taking companies to market and trade sale.

Roger has been a shareholder in Rosslyn Analytics Ltd and, subsequently, in Rosslyn Data Technologies plc since Charles and Hugh established Rosslyn.

Roger has been a member of the Chartered Institute of Management Accountants since 1990.

Directors' report

The Directors present their report and audited consolidated financial statements for the year ended 30 April 2015.

Principal activity

The principal activity of the Group continued to be the development and provision of data analytics software.

Business review and future developments

A review of the Group's operations and future developments is covered in the Chief Executive Officer's Statement together with the Financial Review on page 5 and pages 12 to 13.

Financial results

Details of the Group's financial results are set out in the consolidated statement of comprehensive income and other components of the financial statements on pages 25 to 51.

Dividends

The Directors do not recommend the payment of a dividend (2014: £nil).

Going concern

After making enquiries and considering the nature of the business, the Directors believe that the Group has sufficient resources to continue trading for the foreseeable future.

Based on this assessment the Directors believe that continuing to adopt a going concern basis for the preparation of the report and consolidated financial statements is appropriate. This is described in more detail in note 2 to the financial statements.

Annual General Meeting

On page 52 is the notice of the Company's Annual General Meeting to be held at The Viceroy Room, The Grosvenor Hotel, 101 Buckingham Palace Road, London SW1W OSJ on 28 October 2015 at 11.00am.

Directors and Directors' shareholdings

The Directors who served on the Board and on Board Committees during the year are set out on pages 14 to 15.

A directors' and officers' insurance policy has been put in place to indemnify the Directors against legal actions by third parties.

Details of the Directors' remuneration and share option rights are given in the Remuneration Report on pages 21 to 23.

Percentage of

Substantial shareholders

The Company is informed that, as at 30 April 2015, individual registered shareholdings of more than 3% of the Company's issued share capital were as follows:

		issued ordinary share capital of
Shareholder	Number of shares	the Company and voting rights
IQ Capital Fund 1 LP	11,062,712	14.66%
Hugh Cox	9,544,910	12.65%
Charles Clark	9,506,072	12.60%
Standard Life Investments Limited	4,848,400	6.43%
Hargreave Hale Limited	4,545,400	6.02%
Miton Asset Management Limited	4,242,346	5.62%
Artemis Fund Managers Limited	2,575,000	3.41%

Research and development

During the year the Group spent £284,952 (2014: £646,782) on tax relief qualifying research and development for the purpose of enhancing the Group's product offerings. All amounts were expensed during the year.

Employees

It is the Group's policy to involve employees in its progress, development and performance. During the year a series of briefings took place to keep employees informed of developments, financial performance and technical changes. The Group is committed to ensuring that equal opportunities are accorded to all its employees irrespective of age, gender and nationality in respect of training, career development and advancement.

Political and charitable donations

During the year the Group made no political donations (2014: £nil) and made charitable donations of £nil (2014: £nil).

Supplier payment policy and practice

The Group does not operate a standard code in respect of payments to suppliers. The Group agrees terms of payment with individual suppliers and makes payments in accordance with contractual and other legal obligations.

The ratio, expressed in days, between the amount invoiced to the Group by its suppliers during the year ended 30 April 2015 and the amount owed to its trade creditors at 30 April 2015 was 74 days (2014: 82 days).

Disclosure of information to auditor

The Directors who held office at the date of approval of this Directors' Report confirm that, so far as they are aware, there is no relevant audit information of which the Company's auditor is unaware, and each Director has taken all the steps that he ought to have taken to make himself aware of any relevant audit information and to establish that the Company's auditor is aware of that information.

Independent auditor

A resolution for the re-appointment of Grant Thornton UK LLP as auditor of the Company is to be proposed at the forthcoming Annual General Meeting.

By order of the Board

Charles Clark

Chief Executive Officer

16 September 2015

Statement of Directors' responsibilities

in preparation of the financial statements

The Directors are responsible for preparing the annual report and the accounts in accordance with applicable law and regulations.

Company law requires the Directors to prepare financial statements for each financial year. Under that law the Directors have prepared the Group financial statements in accordance with International Financial Reporting Standards (IFRSs) as adopted by the European Union, and the parent company financial statements in accordance with United Kingdom Generally Accepted Accounting Practice (United Kingdom Accounting Standards and applicable law). Under company law the Directors must not approve the financial statements unless they are satisfied that they give a true and fair view of the state of affairs of the Group and the Company and of the profit or loss of the Group for that period. In preparing these financial statements, the Directors are required to:

- select suitable accounting policies and then apply them consistently;
- make judgements and accounting estimates that are reasonable and prudent;
- state whether IFRSs as adopted by the European Union and applicable UK Accounting Standards have been followed, subject to any material departures disclosed and explained in the Group and parent company financial statements respectively; and
- prepare the financial statements on the going concern basis unless it is inappropriate to presume that the Company will continue in business.

The Directors are responsible for keeping adequate accounting records that are sufficient to show and explain the Company's transactions and disclose with reasonable accuracy at any time the financial position of the Company and enable them to ensure that the financial statements comply with the Companies Act 2006. They are also responsible for safeguarding the assets of the Company and the Group and hence for taking reasonable steps for the prevention and detection of fraud and other irregularities.

The Directors are responsible for the maintenance and integrity of the Company's website. Legislation in the United Kingdom governing the preparation and dissemination of financial statements may differ from legislation in other jurisdictions.

Corporate governance report

As an AIM listed company, Rosslyn Data Technologies plc is not required to comply with the full UK Corporate Governance Code, but the Board believes that compliance with the highest standards of corporate governance is very important. It has adopted many of the best practices set out in the Corporate Governance Guidelines issued by the Quoted Companies Alliance, an alternative governance code particularly aimed at smaller quoted entities.

Board of Directors and Board committees

At the end of the financial year the Board of Directors consisted of four Executive and three Non-Executive Directors. The Board believes this to be an appropriate mix of skills and roles to act in the best interests of shareholders and stakeholders.

The roles of Chairman and Chief Executive Officer are separate. The Chairman leads Board meetings and Board discussions and has responsibility for the Board's overall effectiveness. The Chief Executive Officer is responsible for the achievement of the Group's strategic and commercial objectives, within the context of the Group's resources and the risk tolerances laid down by the Board.

Barney Quinn is the senior independent Non-Executive Director and chairs each of the Board's committees. The Chairman, John O'Hara, is a member of each of the Board committees. Edward Stacey, a Non-Executive Director, is employed by IQ Capital LP, a connected company of IQ Capital Fund 1 LP, the Group's largest shareholder.

The Board is responsible to shareholders and provides leadership and direction to the Group. It is the role of the Board to set the strategic direction and goals of the Group within the risk tolerances and control mechanisms the Board believes are appropriate. The Board has a list of matters reserved for its consideration which include, but are not limited to, matters of strategy, risk management, consideration and approval of financial budgets, major capital expenditure decisions, acquisitions and disposals, approval of the interim and final results and the recommendation of any dividends. The Board has three committees, each with defined terms of reference. They are the Audit Committee, the Remuneration Committee and the Nomination Committee.

The Board meets on a regular basis. During the year from 1 May 2014, the Board met twelve times. In addition the Board committees met a number of times. Table 1 shows the attendance of the relevant Directors at these meetings.

Formal agenda and briefings are prepared for Board meetings, allowing all Directors to participate fully in the meetings. The Directors all have access to independent advice, if required, in respect of their duties from a variety of professional advisers. The Company maintains an appropriate directors' and officers' insurance policy in respect of legal actions against the Directors or Officers.

The performance of the Board is assessed by the Chairman, in conjunction with the Nomination Committee. This assessment includes, but is not limited to, the appropriate level of skill of Board members, the conduct of Board meetings, the decision making process and the effectiveness of the various Board committees.

Table 1 – Board meetings, showing attendance

	/12 /12
Charles Clark 12	/12
Hugh Cox 11	/12
Jeffrey Sweetman 12	/12
Francis Reid 12	/12
Edward Stacey 12	/12
Bernard Quinn 12	/12
Audit Committee	Γotal
Bernard Quinn	2/2
John O'Hara	2/2
Francis Reid	2/2
Remuneration Committee 1	Γotal
Bernard Quinn	2/2
John O'Hara	2/2
Nomination Committee	Γotal
Bernard Quinn	1/1
John OʻHara	1/1

Corporate governance report continued

Board committees

The Board has established three Committees, with clearly defined terms of reference. The membership of these committees and their duties are set out below.

Audit Committee

The Audit Committee is chaired by Barney Quinn. John O'Hara is the other permanent member of the Committee, which co-opts other Directors and senior employees as necessary into its deliberations. The Committee is expected to meet at least twice a year. The main responsibilities of the Audit Committee are monitoring the integrity of the Company's financial systems and statements; reviewing significant reporting issues; and reviewing the effectiveness of the Company's internal control and risk management systems.

The Committee is also responsible for overseeing the relationship with the external auditor (including advising on its appointment, agreeing the scope of the audit and reviewing the audit findings). The Committee meets with the external auditor, without the Chief Financial Officer, at least once a year.

Remuneration Committee

The Remuneration Committee is chaired by Barney Quinn. John O'Hara is the second permanent member of this committee. Other Directors are co-opted on to the Committee on an adhoc basis. The Committee is expected to meet at least twice a year.

The responsibilities of the Committee include determining the remuneration of the Chairman, the Executive Directors and other Senior Executives. As part of this role the Committee is responsible for setting the framework for any bonus, incentive or share option schemes. The remuneration of the Non-Executive Directors is agreed between the Chairman and the Executive Directors.

Nomination Committee

The Nomination Committee is chaired by Barney Quinn. John O'Hara is the other permanent member of this committee, which co-opts other Directors as necessary for its deliberations. The Committee is responsible for considering the selection, and re-appointment, of the Directors. It is also responsible for identifying and nominating candidates for Board vacancies. The Committee, in conjunction with the Chairman, John O'Hara, reviews the size, structure and composition of the Board and makes recommendations to the Board for any changes. The Committee meets on an as necessary basis.

Investor relations

The Chief Executive Officer and the Chief Financial Officer meet with analysts and institutional shareholders of the Company after the interim and annual results announcements and on an as needed basis at other times in the year to update shareholders on the progress of the Group.

The Directors encourage the participation of all shareholders, including private shareholders, at the Annual General Meeting. The annual report and accounts is published on the Company's website, www.rosslyndatatechnologies.com, and can be accessed by shareholders and potential investors.

Internal control and risk management

The Board is responsible for the Group's systems of internal controls and, together with the Audit Committee, reviewing those systems. The systems put in place are designed to manage, limit and control risk but cannot eliminate all risk completely.

The Executive Directors of the Company are actively involved in the daily management of the operations of the Group. Business risks are regularly identified and appropriate control systems are implemented to manage those risks.

The Group has quality assurance processes in place for the development and delivery of software. The main operating Company, Rosslyn Analytics Ltd, is ISO 9001:2008 certified, which covers quality management, and ISO 27001:2005, which covers information security management.

The Group's internal financial control procedures and monitoring systems include:

- an annual budgetary process to set appropriate measurable targets for monitoring Group progress;
- financial policies and approval processes to ensure proper authorisation is obtained for spending;
- segregation of duties within financial management;
- maintenance of proper records for the production of accurate and timely financial information; and
- detailed monthly reporting to the Board against the operating budget and analysis of cash management.

Barney Quinn

Chairman of the Audit Committee

16 September 2015

Remuneration report

As an AIM listed company, Rosslyn Data Technologies plc is not required to comply with the Main Market UK Listing Rules or those aspects of the Companies Act applicable to listed companies regarding the disclosure of directors' remuneration. However, the Board has chosen to adopt many of the best practices as proposed in the Remuneration Guide for Smaller Quoted Companies by the Quoted Companies Alliance. Unless stated, this report is unaudited.

Remuneration Committee

Membership and the responsibilities of this committee are set out below. The Committee is chaired by Barney Quinn. John O'Hara is the other permanent member of the Committee. Other Directors are invited to participate in committee deliberations as required, but are not involved in decisions affecting their own remuneration.

Meeting and attendance in FY 2014-15

The Committee met twice in the year, in July 2014 and March 2015. The meetings were attended by the two permanent members of the Committee.

Remuneration policy

The objective of the remuneration policy is to ensure that the overall remuneration of the Executive Directors, and key Senior Executives, is designed to attract, retain and motivate them to generate performance aligned to creating sustainable shareholder value, within acceptable risk tolerances. The remuneration of Senior Executives is managed to ensure an appropriate balance relative to other employees in the Group.

Executive Directors' remuneration

In the year under review, Executive Directors' total remuneration packages comprised:

- fixed pay, including base salary and pension contributions; and
- variable pay, comprising bonus opportunities and on an individual basis access to the EMI Share Option Scheme.

Activities during the year

During the year the Committee undertook the following activities at its meetings:

- review of Executive remuneration strategy and policy;
- approval of bonuses to the Executive Directors; and
- review of proposed grants of share options under the EMI Share Option Scheme and the approval thereof.

Remuneration report continued

2014-15 annual bonus

The table below sets out the aggregate remuneration of the Directors.

	Salary £'000	Bonus £'000	Benefits £'000	Fees £'000	Pension £'000	Share- based payments £'000	30 April 2015 Total £'000	30 April 2014 Total £'000
Executive Directors								
Charles Clark	150	70	1	_	12	_	233	135
Hugh Cox	120	70	6	_	12	_	208	131
Jeffrey Sweetman ^[i]	125	70	_	_	12	_	207	133
Francis Reid	120	70	_	_	12	_	202	171
Non-Executive Directors								
John O'Hara	50	_	_	_	_	_	50	113
Barney Quinn	30	_	_	_	_	_	30	_
Edward Stacey ⁽ⁱⁱ⁾	35	_	_	_	_	_	35	_
IQ Capital Directors Nominees Ltd	_	_	_	_	_	_	_	34

Notes

- (i) Jeffrey Sweetman was paid US\$200,000, an amount equal to the salaries of Hugh Cox and Francis Reid, at the budget rate, when the employment contracts were signed.
- (ii) Edward Stacey is an employee of IQ Capital Partnership LLP and surrendered his salary to that company. In 2014 he represented IQ Capital Directors Nominees Ltd on the Board.

Directors' interests

The interests of the Directors over the ordinary shares of the Company are as follows:

Director	Number of shares held at 30 April 2015	Percentage of issued ordinary share capital
Charles Clark	9,506,072	12.60%
Hugh Cox	9,544,910	12.65%
Jeffrey Sweetman ⁽ⁱ⁾	1,352,760	1.79%
Francis Reid	75,757	0.10%
John O'Hara ⁽ⁱⁱ⁾	920,552	1.22%
Barney Quinn	30,303	0.04%
Edward Stacey ⁽ⁱⁱⁱ⁾	11,062,712	14.66%

Notes

- (i) Of which 888,960 ordinary shares are held by the trustees of the Jeffrey Sweetman Discretionary Trust.
- (ii) Includes 151,680 ordinary shares held by Sippchoice Trustees Limited as trustee of John O'Hara's self-invested personal pension.
- (iii) All the 11,062,712 ordinary shares are held by IQ Capital Fund 1 LP, a connected person of Edward Stacey.

Share optionsThe following Directors held share options at 30 April 2015:

Director	Share options	Exercise price
John O'Hara	240,000	0.5p
Francis Reid	623,000	16.49p
The following Directors held share options at 30 April 2014:		
Director	Share options	Exercise price
John O'Hara	240,000	0.5p
Francis Reid	320,000	0.8575p

Approved by the Board and signed on its behalf by:

Barney Quinn

Chairman of the Remuneration Committee

16 September 2015

Independent auditor's report

to the members of Rosslyn Data Technologies plc

We have audited the group financial statements of Rosslyn Data Technologies plc for the year ended 30 April 2015 which comprise the consolidated statement of financial position, the consolidated statement of comprehensive income, the consolidated statement of cash flows, the consolidated statement of changes in equity, and the related notes. The financial reporting framework that has been applied in their preparation is applicable law and International Financial Reporting Standards (IFRSs) as adopted by the European Union.

This report is made solely to the company's members, as a body, in accordance with Chapter 3 of Part 16 of the Companies Act 2006. Our audit work has been undertaken so that we might state to the company's members those matters we are required to state to them in an auditor's report and for no other purpose. To the fullest extent permitted by law, we do not accept or assume responsibility to anyone other than the company and the company's members as a body, for our audit work, for this report, or for the opinions we have formed.

Respective responsibilities of directors and auditor

As explained more fully in the Directors' Responsibilities Statement, the directors are responsible for the preparation of the group financial statements and for being satisfied that they give a true and fair view. Our responsibility is to audit and express an opinion on the group financial statements in accordance with applicable law and International Standards on Auditing (UK and Ireland). Those standards require us to comply with the Auditing Practices Board's Ethical Standards for Auditors.

Scope of the audit of the financial statements

A description of the scope of an audit of financial statements is provided on the Financial Reporting Council's website at www.frc.org.uk/auditscopeukprivate.

Opinion on financial statements

In our opinion the group financial statements:

- give a true and fair view of the state of the group's affairs as at 30 April 2015 and of its loss for the year then ended;
- have been properly prepared in accordance with IFRSs as adopted by the European Union; and
- the financial statements have been prepared in accordance with the requirements of the Companies Act 2006.

Opinion on other matter prescribed by the Companies Act 2006

In our opinion the information given in the Strategic Report and Directors' Report for the financial year for which the group financial statements are prepared is consistent with the group financial statements.

Matters on which we are required to report by exception

We have nothing to report in respect of the following matters where the Companies Act 2006 requires us to report to you if, in our opinion:

- certain disclosures of directors' remuneration specified by law are not made; or
- we have not received all the information and explanations we require for our audit.

Other matter

We have reported separately on the parent company financial statements of Rosslyn Data Technologies plc for the year ended 30 April 2015.

Nicholas Page

Senior Statutory Auditor for and on behalf of Grant Thornton UK LLP Statutory Auditor, Chartered Accountants Gatwick

16 September 2015

Consolidated statement of comprehensive income for the year ended 30 April 2015

		Year ended 30 April 2015	Year ended 30 April 2014
	Note	£	£
Revenue	3	2,826,034	2,066,041
Cost of sales		(442,309)	(349,072)
Gross profit		2,383,725	1,716,969
Other operating income		128,948	34,615
Administrative expenses – excluding exceptional items		(6,019,581)	(4,638,104)
Administrative expenses – exceptional items	6	_	(223,460)
Administrative expenses		(6,019,581)	(4,861,564)
Operating loss		(3,506,908)	(3,109,980)
Finance income	5	28,687	_
Finance costs	5	_	(1,753)
Loss before income tax	7	(3,478,221)	(3,111,733)
Income tax	8	222,216	148,510
Loss for the year		(3,256,005)	(2,963,223)
Other comprehensive income		(18,503)	_
Total comprehensive income		(3,274,508)	(2,963,223)
Loss per share		Pence	Pence
Basic and diluted loss per share: ordinary shareholders	9	4.34	7.43

The notes on pages 29 to 44 form part of these financial statements.

Consolidated statement of financial position as at 30 April 2015

	N.	30 April 2015	30 April 2014
Assets	Note	£	£
Non-current assets			
Intangible assets	10	_	17,019
Property, plant and equipment	11	104,005	29,016
		104,005	46,035
Current assets			
Trade and other receivables	12	1,203,747	714,091
Corporation tax receivable		218,082	147,643
Cash and cash equivalents	13	4,712,730	9,019,458
		6,134,559	9,881,192
Total assets		6,238,564	9,927,227
Liabilities			
Non-current liabilities			
Deferred tax	15	_	(4,134)
Current liabilities			
Trade and other payables	14	(1,704,224)	(1,914,588)
Financial liabilities – borrowings	17	_	(200,000)
		(1,704,224)	(2,114,588)
Total liabilities		(1,704,224)	(2,118,722)
Net assets		4,534,340	7,808,505
Equity			
Called up share capital	18	377,229	377,029
Share premium		8,515,916	8,515,773
Share-based payment reserve		288,017	329,000
Accumulated loss		(9,761,381)	[6,546,359]
Translation reserve		(18,503)	_
Merger reserve		5,133,062	5,133,062
Total equity		4,534,340	7,808,505

The notes on pages 29 to 44 form part of these financial statements.

The financial statements were approved by the Board of Directors on 16 September 2015 and were signed on its behalf by:

Charles Clark

Chief Executive Officer

16 September 2015

Consolidated statement of changes in equity

for the year ended 30 April 2015

	Note	Called up share capital £	Accumulated loss £	Translation reserve £	Share-based payment reserve	Share premium £	Merger reserve £	Total equity £
Balance at 1 May 2014		377,029	(6,546,359)	_	329,000	8,515,773	5,133,062	7,808,505
Issue of share capital (8 December)	18	200	_	_	_	143	_	343
Release		_	40,983	_	(40,983)	_	_	_
Loss for the year	18	_	(3,256,005)	_	_	_	_	(3,256,005)
Other comprehensive income		_	_	(18,503)	_	_	_	(18,503)
Balance at 30 April 2015		377,229	(9,761,381)	(18,503)	288,017	8,515,916	5,133,062	4,534,340

The merger reserve arises from the Group reorganisation that occurred on 23 April 2014. Rosslyn Data Technologies plc acquired Rosslyn Analytics Ltd in a share for share transaction. There was no change in rights or proportions of control in the Group as a result of this transaction. As common control exists IFRS 3 was deemed to not apply and this has been accounted for as a capital reorganisation. The difference between the share capital and share premium of the Company and the share capital and share premium of Rosslyn Analytics Ltd at 23 April 2014 is recognised in the merger reserve.

Following the issue of 8,500,000 new shares on 29 April 2014, by special resolution supported by a solvency statement of the Directors in accordance with Section 642 of the Companies Act 2006, the Company cancelled its share premium account, and the amount of the share premium account so cancelled was credited to a distributable reserve. The cancellation of the share premium account took effect on 9 May 2015.

The notes on pages 29 to 44 form part of these financial statements.

Consolidated statement of changes in equity

for the year ended 30 April 2014

	Note	Called up share capital £	Accumulated loss £	Translation reserve £	Share-based payment reserve £	Share premium £	Merger reserve £	Total equity £
Balance at 30 April 2013		457	(3,583,136)	_	_	2,650,001	_	(932,678)
Issue of share capital (28 November and 30 January)	18	97	_	_	_	2,837,311	_	2,837,408
Issue of share capital (23 April)		10	_	_	_	_	_	10
Offset of share issue costs		_	_	_	_	(129,297)	_	(129,297)
Share-based payment transactions		_	_	_	329,000	_	_	329,000
Reorganisation of Group		(564)	_	_	_	(5,358,015)	_	(5,358,579)
Issue of share capital (23 April)	18	225,514	_	_	_	_	_	225,514
Issue of share capital (29 April)	18	151,515	_	_	_	9,848,485	_	10,000,000
Offset of share issue costs		_	_	_	_	(1,332,712)	_	(1,332,712)
Reorganisation of Group		_	_	_	_	_	5,133,062	5,133,062
Total comprehensive income	18	_	(2,963,223)	_	_	_	_	(2,963,223)
Balance at 30 April 2014		377,029	(6,546,359)	_	329,000	8,515,773	5,133,062	7,808,505

In 2014 specific professional advisory costs of £1,332,712 relating to the Initial Public Offering have been allocated against the share premium reserve and recognised directly in equity.

The merger reserve arises from the group reorganisation that occurred on 23 April 2014. Rosslyn Data Technologies plc acquired Rosslyn Analytics Ltd in a share for share transaction. There was no change in rights or proportions of control in the Group as a result of this transaction. As common control exists IFRS 3 was deemed to not apply and this has been accounted for as a capital reorganisation. The difference between the share capital and share premium of the Company and the share capital and share premium of Rosslyn Analytics Ltd at 23 April 2014 is recognised in the merger reserve.

The notes on pages 29 to 44 form part of these financial statements.

Consolidated statement of cash flows for the year ended 30 April 2015

		Year ended 30 April 2015	Year ended 30 April 2014
	Note	£	£
Cash flows used in operating activities			
Cash used in operations	See below	(4,082,046)	(2,694,552
Finance costs paid	5	_	(1,753
Corporation tax received		150,880	131,235
Other comprehensive income		(18,503)	_
Net cash used in operating activities		(3,949,669)	(2,565,070
Cash flows used in investing activities			
Purchase of intangible fixed assets	10	(5,626)	(19,450)
Purchase of property, plant and equipment	11	(151,776)	[23,678]
Net cash used in investing activities		(157,402)	(43,128)
Cash flows (used in)/generated from financing activities			
New loans in year	16	_	200,000
Repayment of borrowings		(200,000)	_
Proceeds from share issuance	18	343	12,812,444
Costs of share issuance		_	[1,462,009]
Net cash (used in)/generated from financing activities		(199,657)	11,550,435
(Decrease)/increase in cash and cash equivalents		(4,306,728)	8,942,237
Cash and cash equivalents at beginning of year	13	9,019,458	77,221
Cash and cash equivalents at end of year	13	4,712,730	9,019,458
Reconciliation of loss before income tax to cash used in operations			
Reconcination of toss before income tax to cash used in operations		Year ended 30 April 2015 £	Year ended 30 April 2014 £
Loss before income tax		(3,478,221)	(3,111,733)
Depreciation charges		60,045	37,829
Loss on disposal of fixed assets		13,504	_
Amortisation charges		22,645	2,950
Share-based payment transactions		_	329,000
Finance costs		_	1,753
		(3,382,027)	(2,740,201
Increase in trade and other receivables		(489,655)	(299,410
(Decrease)/increase in trade and other payables		(210,364)	345,059
Cash used in operations		(4,082,046)	(2,694,552)

The notes on pages 29 to 44 form part of these financial statements.

Notes to the consolidated financial statements

for the year ended 30 April 2015

1. General information

Rosslyn Data Technologies Ltd was incorporated on 7 February 2014 and on 24 April 2014 converted from a private limited company to Rosslyn Data Technologies plc.

Rosslyn Data Technologies plc (the "Company") is a company domiciled in the UK. The address of the registered office is 25 Eccleston Place, London SW1W 9NF. The Company is the ultimate parent company of Rosslyn Analytics Ltd, a company incorporated in the UK, and the ultimate parent company of Rosslyn Analytics, Inc., a company incorporated in the United States of America (collectively, the "Group"). The Group's principal activity is the provision of data analytics using a proprietary form.

The principal accounting policies adopted in the preparation of the consolidated financial information are set out below. The policies have been consistently applied to all the years presented.

2. Accounting policies

Basis of preparation

The Group's consolidated financial statements have been prepared and approved by the Directors in accordance with International Financial Reporting Standards (as adopted by the EU) and IFRIC interpretations and with those parts of the Companies Act 2006 applicable to companies reporting under IFRS. The financial statements have been prepared under the historical cost convention.

Going concern

Notwithstanding that the Group has made losses in the current year, these financial statements have been prepared on the going concern basis, which assumes that the Group will continue to be able to meet its liabilities as they fall due for the foreseeable future. The Directors believe that the Group has sufficient working capital to meet its present requirements for at least the next twelve months from the date of this consolidated financial information.

Basis of consolidation

On 23 April 2014 the Company acquired the Group's previous parent company, Rosslyn Analytics Ltd, via a share-for-share exchange whereby every ordinary share and A preference share in Rosslyn Analytics Ltd was exchanged for eight ordinary shares and eight A preference shares respectively in Rosslyn Data Technologies Ltd (prior to the conversion to a plc on 24 April 2014). On 24 April 2014 the A preference shares were converted into ordinary shares on a one-for-one basis.

On 29 April 2014, Rosslyn Data Technologies plc's shares were admitted to trading on AIM.

Accordingly these financial statements are presented in the name of the new legal parent, Rosslyn Data Technologies plc, but are a continuation of the financial statements of Rosslyn Analytics Ltd.

Subsidiaries

Subsidiaries are entities controlled by the Company. Control exists when the Company has the power, directly or indirectly, to govern the financial and operating policies of an entity so as to obtain benefits from its activities. In assessing control, potential voting rights that presently are exercisable or convertible are taken into account. Control is generally accompanied by a shareholding of more than one-half of the voting rights. The financial information of subsidiaries is included in the consolidated financial information from the date that control commences until the date that control ceases.

Transactions eliminated on consolidation

Intragroup balances, and any gains and losses or income and expenses arising from intragroup transactions, are eliminated in preparing the consolidated financial information.

Judgements and estimates

The preparation of the financial statements requires management to exercise judgement in applying the Group's accounting policies. It also requires the use of estimates and assumptions that affect the reported amounts of assets, liabilities, income and expenses. Actual results may differ from these estimates.

On an ongoing basis the following areas involve a higher degree of judgement or complexity:

- valuation of share-based payments; and
- recognition of deferred tax assets.

Notes to the consolidated financial statements continued

for the year ended 30 April 2015

2. Accounting policies continued

Revenue recognition

Revenue is measured at the fair value of consideration received or receivable and represents amounts for services provided to third parties in the normal course of business during the year, net of value added tax and results from the principal activities of the Group.

Each element of revenue (described below) is recognised only when:

- provision of the services has occurred;
- the consideration receivable is fixed or determinable; and
- collection of the amount due from the customer is reasonably assured.
- (i) Implementation and set-up fees in connection with the deployment and customisation of the Group's proprietary solutions are recognised rateably over the term of the related customer contract.
- (ii) Subscription revenue from data analytics services is recognised rateably over the term of the related customer contract.
- (iii) Any revenue arising from consultancy work is recognised in the statement of comprehensive income as such services are delivered.

Services that have been delivered at the end of a financial period but which have not been invoiced at that time are recognised as revenue in the statement of comprehensive income and shown within accrued revenue in the statement of financial position.

Advance payments from customers are included within deferred income in the statement of financial position. Such amounts are recognised in the statement of comprehensive income as the services are provided to the customer in accordance with points (i) to (iii) as set out above.

Cost of sales

Cost of sales includes utilised data storage costs proportionate to the amount utilised to service customers. Cost of sales does not include salaries and wages.

Intangible assets

Website development costs

Prior to January 2015 costs involved in the development of the Group's website were capitalised and amortised over two years. The Directors believe the speed of change in website content and design is such that their costs should be expensed as incurred.

Property, plant and equipment

Items of property, plant and equipment are stated at cost less accumulated depreciation and impairment losses. Cost includes the original purchase price of the asset and the costs attributable to bringing the asset to its working condition for its intended use. When parts of an item of property, plant and equipment have different useful lives, those components are accounted for as separate items of property, plant and equipment.

Subsequent costs are included in the asset's carrying amount or recognised as a separate asset, as appropriate, only when it is probable that future economic benefits associated with the item will flow to the Group and the cost of the item can be measured reliably.

Gains and losses on disposals are determined by comparing the proceeds with the carrying amount and are recognised in the income statements.

Depreciation

Depreciation is provided at the following annual rates in order to write off each asset over its estimated useful life.

Computer equipment – 18 to 36 months straight line.

Taxation

Current taxes are based on the results shown in the financial statements and are calculated according to local tax rules, using tax rates enacted or substantively enacted by the statement of financial position date.

Deferred tax is provided using the statement of financial position liability method, providing for temporary differences between the carrying amounts of assets and liabilities for financial reporting purposes and the amounts used for taxation purposes.

Temporary differences are not provided for the initial recognition of other assets or liabilities that affect neither accounting nor taxable profit. The amount of deferred tax provided is based on the expected manner of realisation or settlement of the carrying amount of assets and liabilities, using tax rates enacted or substantively enacted at the statement of financial position date.

2. Accounting policies continued

Taxation continued

A deferred tax asset is recognised only to the extent that it is probable that future taxable profits will be available against which the asset can be utilised. Deferred tax assets are reduced to the extent that it is no longer probable that the related tax benefit will be realised.

Deferred income tax assets and liabilities are offset when there is a legally enforceable right to offset current tax assets against current tax liabilities and when the deferred income tax assets and liabilities relate to income taxes levied by the same taxation authority on either the taxable entity or different taxable entities where there is an intention to settle the balances on a net basis.

Deferred income tax is provided on temporary differences arising on investments in subsidiaries, except for deferred income tax liability where the timing of the reversal of the temporary difference is controlled by the Group and it is probable that the temporary difference will not reverse in the foreseeable future.

Research and development

Expenditure on research activities is recognised as an expense in the period in which it is incurred. Any internally generated development costs are recognised as an asset only if all of the following are met:

- an asset is created that can be identified;
- it is probable that the asset created will generate future economic benefits; and
- the development cost of the asset can be measured reliably.

Where no internally generated intangible asset can be recognised, development expenditure is recognised as an expense in the period in which it is incurred.

Grants receivable

Grant income is recognised when there is: 1) entitlement to the grant; 2) virtual certainty that it will be received; and 3) sufficient measurability of the amount.

Foreign currencies

The functional currency of the Company is pounds sterling because that is the currency of the primary economic environment in which the Company operates. The Company's presentation currency is pounds sterling.

Assets and liabilities in foreign currencies are translated into sterling at the rates of exchange ruling at the statement of financial position date. Transactions in foreign currencies are translated into sterling at the rate of exchange ruling at the date of transaction. Exchange differences are taken into account in arriving at the operating result.

Group companies

The results and financial position of all the Group entities (none of which has the currency of a hyperinflation economy) that have a functional currency different from the presentation currency are translated into the presentation currency as follows:

- assets and liabilities for each statement of financial position presented are translated at the closing rate at the date of that statement
 of financial position;
- income and expenses for each income statement presented are translated at average exchange rates (unless this average is not a reasonable approximation of the cumulative effect of the rates prevailing on the transaction dates, in which case income and expenses are translated at the rate on the dates of the transactions); and
- all resulting exchange differences are recognised in other comprehensive income.

The following exchange rates were applied for £1 at each year end:

	2015	2014
US dollars	1.53	1.68
Euros	1.37	1.21

Retirement benefits

The Group operates a defined contribution scheme. Contributions payable to the Group's pension scheme are charged to the income statement in the period to which they relate.

Financial instruments

Financial instruments are classified and accounted for, according to the substance of the contractual agreement, as either financial assets, financial liabilities or equity instruments. An equity instrument is any contract that evidences a residual interest in the assets of the Group after deducting all of its liabilities.

Notes to the consolidated financial statements continued

for the year ended 30 April 2015

2. Accounting policies continued

Cash and cash equivalents

Cash and cash equivalents are defined as cash in hand, demand deposits and short-term, highly liquid investments readily convertible to known amounts of cash and subject to insignificant risk of changes in value.

Trade and other receivables

Trade receivables are stated at their original invoiced value, as the interest that would be recognised from discounting future cash receipts over the expected credit period is not considered to be material. Trade receivables are reduced by appropriate allowances for estimated irrecoverable amounts.

Trade and other payables

Trade payables are stated at their original invoiced value, as the interest that would be recognised from discounting future cash payments over the expected payment period is not considered to be material.

Financial assets

Classification

The Group classifies its financial assets as loans and receivables. Management determines the classification of its financial assets at initial recognition.

Loans and receivables

Loans and receivables are non-derivative financial assets with fixed or determinable payments that arise principally through the provision of services to customers. They are initially recognised at fair value and are subsequently stated at amortised cost using the effective interest method. They are included in current assets, except for maturities greater than twelve months after the end of the reporting period. Loans and receivables comprise mainly cash and cash equivalents and trade and other receivables.

Impairment of financial assets

Impairment provisions are recognised when there is objective evidence (such as significant financial difficulties on the part of the counterparty or default or significant delay in payment) that the Group will be unable to collect all of the amounts due under the terms receivable, the amount of such a provision being the difference between the net carrying amount and the present value of the future expected cash flows associated with the impaired receivable.

For trade receivables, which are reported net, such provisions are recorded in a separate provision account with the loss being recognised within other operating costs in the income statement. On confirmation that the trade receivable will not be collectable, the gross carrying value of the asset is written off against the associated provision.

Share capital and share premium

Ordinary shares and A preference shares are classified as equity. A preference shares have been deemed equity as they are non-redeemable and do not pay a fixed dividend.

Share premium is the amount subscribed for share capital in excess of nominal value less any costs directly attributable to the issue of new shares.

Incremental costs directly attributable to the issue of new shares are shown in share premium as a deduction from the proceeds.

Share-based payments

The Group operates an equity-settled, share-based compensation plan, the Enterprise Management Incentive (EMI) Scheme. The fair value of the employee services received in exchange for the grant of the options is recognised as an expense. The total amount to be expensed over the vesting period is determined by reference to the fair value of the options granted calculated using an appropriate option pricing model. Non-market vesting conditions are included in assumptions about the number of options that are expected to vest. At each statement of financial position date, the entity revises its estimates of the number of options that are expected to vest. Options issued under the scheme to Non-Executive Directors and other individuals who are not employees of the UK Company follow the EMI rules but are considered non-qualifying EMI options for tax purposes.

Borrowings

Borrowings are recognised initially at fair value, net of transaction costs incurred. Borrowings are subsequently carried at amortised cost; any difference between the proceeds (net of transaction costs) and the redemption value is recognised in the income statement over the period of the borrowings using the effective interest method.

Provisions

A provision is recognised in the statement of financial position when the Group has a present legal or constructive obligation as a result of a past event, and it is probable that an outflow of economic benefits will be required to settle the obligation. If the effect is material, provisions are discounted at a rate that reflects current market assessments of the time value of money and, when appropriate, the risks specific to the liability. The increase in the provision due to passage of time is recognised in finance costs.

Net finance costs

Finance costs

Finance costs comprise interest payable on borrowings and direct issue costs.

2. Accounting policies continued

Net finance costs continued

Finance income

Finance income comprises interest receivable on funds invested. Interest income is recognised in the income statement as it accrues using the effective interest method.

Convertible loan stock

The convertible loan stock, a compound financial instrument, can be converted to share capital at the option of the holder, and the number of shares to be issued does not vary with changes in their fair value.

The liability component of a compound financial instrument is recognised initially at the fair value of a similar liability that does not have an equity conversion option. The equity component is recognised initially at the difference between the fair value of the compound financial instrument as a whole and the fair value of the liability component. Any directly attributable transaction costs are allocated to the liability and equity components in proportion to their initial carrying amounts. Subsequent to initial recognition, the liability component of a compound financial instrument is measured at amortised cost using the effective interest method. The equity component of a compound financial instrument is not re-measured subsequent to initial recognition except on conversion or expiry. The Directors have not split out the equity component as it is not material.

Borrowings are classified as current liabilities unless the Group has an unconditional right to defer settlement of the liability for at least twelve months after the end of the reporting period.

New standards, amendments and interpretations

In the current year, the Group has adopted the following new standards and interpretations:

- IFRS 10 Consolidated Financial Statements: This standard provides a single model to be applied in the control analysis for all investees, including entities that currently are special purpose entities in the scope of SIC-12.
- IFRS 11 Joint Arrangements: This standard carves out from IAS 31 those cases in which there is a separate vehicle but that separation is
 overcome by form, contract or other facts and circumstances and removes the choice of equity or proportionate accounting for jointly
 controlled entities (as was under IAS 31).
- IFRS 12 Disclosure of Interests in Other Entities: This standard contains the disclosure requirements for entities that have interests in subsidiaries, joint arrangements (i.e. joint operations or joint ventures), associates and/or unconsolidated structured entities.
- IAS 27 Separate Financial Statements (2011): IAS 27 (2011) carries forward the existing accounting and disclosure requirements from IAS 27 (2008) for separate financial statements, with some minor clarifications.
- Amendments to IAS 32 and IFRS 7: Offsetting Financial Assets and Financial Liabilities: These amendments clarify offsetting criteria and specific disclosures.

The adoption of the new standards and amendments above has had no significant impact on the financial statements of the Company.

At the date of authorisation of the financial statements the following standards and interpretations, which have not been applied in these financial statements, were in issue but not yet effective.

- IFRS 15 Revenue from Contracts with Customers: This standard introduces a five-step framework that is applied to all contracts with customers.
- IFRIC Interpretation 21 Levies: This interpretation provides guidance on when to recognise a liability for a levy imposed by government.
- Amendments to IAS 36: Recoverable Amount Disclosures for Non-Financial Assets: This amends the disclosure requirements in IAS 36
 Impairment of Assets with regard to the measurement of the recoverable amount of impaired assets.

The Directors do not expect these standards, amendments and interpretations to have any significant impact on the Group's financial statements.

Segment reporting

Operating segments are reported in a manner consistent with the internal management reporting of the business to the Executive Directors, who have been identified as the Chief Operating Decision Maker.

Notes to the consolidated financial statements continued

for the year ended 30 April 2015

3. Segmental reporting

Management has determined the operating segments based on the operating reports reviewed by the Executive Directors that are used to assess both performance and strategic decisions. Management has identified that the Executive Directors are the Chief Operating Decision Maker in accordance with the requirements of IFRS 8 Operating Segments.

All segment revenue, loss before taxation, assets and liabilities are attributable to the principal activity of the Group, being the provision of data analytics using a proprietary form.

	Year	Year ended 30 April 2015		
	UK £	US £	Total £	
Income				
Total revenue	2,025,918	800,116	2,826,034	
Total revenue from external customers	2,025,918	800,116	2,826,034	
EBITDA	(3,269,400)	(154,818)	(3,424,218)	
Depreciation	(60,045)	_	(60,045)	
Amortisation	(22,645)	_	(22,645)	
Exceptional items	_	_	_	
Operating loss	(3,352,090)	(154,818)	(3,506,908)	
Finance income	28,687	_	28,687	
Finance cost	_	_	_	
Loss before income tax	(3,323,403)	(154,818)	(3,478,221)	
Total assets	5,618,671	619,893	6,238,564	
Total liabilities	(1,372,982)	(331,242)	(1,704,224)	
Capital expenditure during the year		,		
Intangible assets	5,626	_	5,626	
Property, plant and equipment	151,776	_	151,776	
	Year	Year ended 30 April 2014		
	UK £	US £	Total £	
Income				
Total revenue	1,893,589	172,452	2,066,041	
Total revenue from external customers	1,893,589	172,452	2,066,041	
EBITDA	(2,492,360)	(353,381)	(2,845,741)	
Depreciation	(37,829)	_	(37,829)	
Amortisation	(2,950)	_	(2,950)	
Exceptional items	[223,460]	_	(223,460)	
Operating loss	(2,756,599)	(353,381)	(3,109,980)	
Finance cost	(1,753)	_	(1,753)	
Loss before income tax	(2,758,352)	(353,381)	(3,111,733)	
Total assets	9,733,072	194,155	9,927,227	
Total liabilities	(1,883,442)	(235,280)	(2,118,722)	
Capital expenditure during the year		-1-		
Intangible assets	19,450	_	19,450	
Property, plant and equipment	23,678	_	23,678	

4. Employees and Directors

4. Employees and Directors	Year ended	Year ended
	30 April 2015 £	30 April 2014 £
Wages and salaries	3,250,434	2,226,553
Social security costs	321,316	193,300
Other pension costs	53,150	34,012
Share-based payment expense – Directors	_	196,500
Share-based payment expense – staff	_	132,500
	3,624,900	2,782,865
The average monthly number of employees during the years was as follows:		
	Year ended 30 April 2015	Year ended 30 April 2014
Management	6	4
Research and development	20	14
Sales and marketing	28	23
	54	41
	Year ended 30 April 2015 £	Year ended 30 April 2014 €
Directors' emoluments	917,643	694,756
Directors' pension contributions to money purchase schemes	48,000	22,000
The number of Directors to whom retirement benefits were accruing was as follows:		
Money purchase schemes	4	1
During the year no (2014: no) Director exercised share options.		
Information regarding the highest paid Director is as follows:		
	Year ended 30 April 2015 £	Year ended 30 April 2014 £
Aggregate emoluments	233,303	170,969
There were pension contributions in respect of the highest paid Director of £12,000 (2014: £nil).		
The highest paid Director exercised nil (2014: nil) share options during the year (see note 23).		
5. Net finance costs		
	Year ended 30 April 2015 £	Year ended 30 April 2014 £
Finance income		
Interest receivable	28,687	
Finance costs		
Loan interest paid		1,753
Net finance costs	28,687	1,753

for the year ended 30 April 2015

6. Exceptional items

During the year settlement and legal costs of £nil (2014: £223,460) were incurred in respect of an employee-related matter. This matter was resolved in full and no further costs are expected.

7. Loss before income tax

The loss before income tax is stated after charging/(crediting):

	Year ended 30 April 2015 £	Year ended 30 April 2014 £
Share-based payments	_	329,000
Grants receivable	(128,948)	(34,615)
Depreciation – owned assets	60,045	37,829
Loss on disposal of fixed assets	16,742	_
Website development amortisation	22,645	2,950
Auditor's remuneration	35,000	55,000
Auditor's remuneration for non-audit services – tax advisory	6,750	30,000
Foreign exchange (gains)/losses	(38,052)	8,375
Operating lease rentals	80,341	60,000

8. Income tax

Total tax	(222,216)	(148,510)
Origination and reversal of timing differences (see note 15)	(4,134)	(867)
Deferred tax		
Corporation tax on losses of the year	(218,082)	[147,643]
Current tax		
	2015 £	2014 £
Analysis of income tax	Year ended 30 April	Year ended 30 April

Factors affecting the tax credit

The differences between the total current tax shown above and the amount calculated applying the standard rate of UK corporation tax to the loss before tax are explained below:

	Year ended 30 April 2015 £	Year ended 30 April 2014
Loss on ordinary activities before tax	(3,478,221)	(3,111,733)
Loss on ordinary activities multiplied by the standard rate of corporation tax in the UK of 20.92% (2014: 22.83%)	(727,644)	(710,407)
Effects of:		
Disallowable expenses	15,755	4,436
Unrecognised deferred tax asset on losses	711,889	705,971
Research and development tax credit	(218,082)	[147,643]
Deferred tax (see note 15)	(4,134)	(867)
Total tax	(222,216)	(148,510)

8. Income tax continued

Factors affecting the tax credit continued

The standard rate of corporation tax in the UK changed from 24% to 23% with effect from 1 April 2013. Accordingly, the Group's profits for the accounting period to 30 April 2013 were taxed at an effective rate of 23.917%. The standard rate of corporation tax in the UK changed from 23% to 21% with effect from 1 April 2014. Accordingly, the Group's profits for the accounting period to 30 April 2014 are taxed at an effective rate of 22.83%.

In addition to the changes in rates of corporation tax disclosed above, further changes to the UK corporation tax system were announced in the March 2013 UK Budget Statement and substantively enacted as part of the Finance Bill 2013 on 2 July 2013. These included reductions to the main rate of corporation tax by a further 1% to 20% by 1 April 2015. This further rate reduction had been substantively enacted at the balance sheet date and, therefore, the relevant deferred tax balances have been re-measured.

9. Loss per share

Basic earnings per share is calculated by dividing the net profit for the year attributable to ordinary shareholders by the weighted average number of ordinary shares outstanding during the year.

Diluted earnings per share is calculated by dividing the net profit for the year attributable to ordinary shareholders by the weighted average number of ordinary shares outstanding during the year plus the weighted average number of ordinary shares that would be issued on the conversion of all dilutive potential ordinary shares into ordinary shares.

	Year ended 30 April 2015	Year ended 30 April 2014
Loss for the year attributable to the owners of the parent	£3,274,508	£2,963,223
Weighted average number of ordinary shares	75,421,595	39,885,226
	Pence	Pence
Basic and diluted loss per share: ordinary shareholders	4.34	7.43

Earnings per share has been calculated on the basis of the capital restructuring immediately prior to the IPO in accordance with IAS 33.

10. Intangible assets

10. Intaligible assets	Website development £
Cost	
At 1 May 2013	3,500
Additions	19,450
At 30 April 2014	22,950
At 1 May 2014	22,950
Additions	5,626
Impairment	(28,576)
At 30 April 2015	_
Accumulated amortisation	
At 1 May 2013	2,981
Amortisation for year	2,950
At 30 April 2014	5,931
At 1 May 2014	5,931
Amortisation for year	22,645
Impairment	(28,576)
At 30 April 2015	_
Net book value	
At 30 April 2014	17,019
At 30 April 2015	

for the year ended 30 April 2015

11. Property, plant and equipment

11. Property, plant and equipment		Computer equipment f
Cost		
At 1 May 2013		90,673
Additions		23,678
At 30 April 2014		114,351
At 1 May 2014		114,351
Additions		151,776
Disposals		(83,696)
At 30 April 2015		182,431
Accumulated amortisation		
At 1 May 2013		47,506
Charge of the year		37,829
At 30 April 2014		85,335
At 1 May 2014		85,335
Charge for the year		60,045
Impairment		(66,954)
At 30 April 2015		78,426
Net book value		
At 30 April 2014		29,016
At 30 April 2015		104,005
12. Trade and other receivables	2015 €	2014 £
Amounts falling due within one year		
Trade receivables due but not past due	419,619	272,770
Trade receivables past due	146,842	226,120
Impairment provision	-	(48,000)
Trade receivables – net	566,461	450,890
Other receivables	31,424	18,000
Prepayments and accrued revenue	569,369	176,548
VAT	36,493	68,653
	1,203,747	714,091

12. Trade and other receivables continued

Included within the trade receivables past due above are amounts which are not impaired and aged as follows:

	2015 £	2014 £
Overdue by:		
Up to 30 days	67,787	85,228
30-60 days	7,688	68,517
60-90 days	26,400	14,655
Over 90 days	44,967	9,720
	146,842	178,120

Trade and other receivables are all current and any fair value difference is not material. Trade receivables are considered past due once they have passed their contracted due date. Trade receivables are reviewed for impairment if they are past due beyond 90 days.

The below movement on the provision for impairment of trade receivables is as follows:

	2015	2014
	£	£
At start of year	48,000	12,000
Provision for receivables impairment	_	36,000
Provision release	(48,000)	_
At end of year	_	48,000
The provision for impaired receivables has been included in administrative expenses.		
The below represents trade receivables held in foreign currencies at the statement of financial position date:		
	2015 £	2014 £
US dollars	_	180,491
	_	180,491

13. Cash and cash equivalents	
-------------------------------	--

	t .	t
Cash at bank	4,712,730	9,019,458

The following amounts were held in foreign currencies at the statement of financial position date:

	2015 £	2014 £
US dollars	286,510	14,497
Euros	1,087	1,057
	287,597	15,554

2015

2014

for the year ended 30 April 2015

14. Trade and other payables

	2015 £	2014 €
Current		
Trade payables	257,204	892,310
Social security and other taxes	87,269	48,219
Other payables	_	9,000
Accruals and deferred revenue	1,359,751	965,059
	1,704,224	1,914,588

Included with accruals and deferred revenue is an amount of £681,873 (2014: £522,142) in relation to deferred revenue.

15. Deferred tax

Deferred tax relates to the following:

	2015 £	2014 €
Accelerated capital allowances	(14,709)	[4,134]
Deferred tax asset relating to losses	14,709	_
Deferred tax liability	_	[4,134]
The movement in deferred tax is shown below:	2015 £	2014 €
Deferred tax liability at start of year	(4,134)	(5,001)
Deferred tax asset on losses	14,709	_
Accelerated capital allowances	(10,575)	867
Deferred tax liability at end of year	_	[4,134]

At the balance sheet date the Group had unused tax losses of £1,828,228 (2014: £1,101,630) available for offset against future profits. A deferred tax asset has been recognised in respect of £14,709 (2014: nil) of such losses as these losses would offset any taxable profits arising as a result of the unwinding of the deferred tax liability. No deferred tax asset has been recognised in respect of the remaining £1,813,519 (2013: £1,101,630) due to the unpredictability of future profit streams. Substantially all of the losses may be carried forward indefinitely.

16. Net funds/(debt)

Analysis of net funds/(debt)

Net funds/(debt) is the total of cash and cash equivalents less interest-bearing loans and borrowings and finance lease liabilities. Cash and cash equivalents comprise cash balances, call deposits and other short-term liquid investments such as money market funds which are subject to an insignificant risk of a change in value.

	2015 £	2014 £
Cash and cash equivalents	4,712,730	9,019,458
Interest-bearing loans and borrowings (see note 17)	_	(200,000)
Net debt	4,712,730	8,819,458

17. Financial liabilities - borrowings

	2015 £	2014 £
Current		
Other loans	_	200,000
	-	200,000

During the prior year, the Group received an interest-bearing loan of £200,000 from a Non-Executive Director. Interest was charged on a daily basis at a rate of 20% per annum. The loan was repaid on 2 May 2014 and the financial statements include interest accrued of £1,753.

18. Called up share capital

Allotted, issued and fully paid

Number	Class	Nominal value	£	£
75,445,814 (2014: 75,405,814)	Ordinary shares	£0.005 (2014: £0.005)	377,229	377,029
			377,229	377,029

The following fully paid ordinary shares of £0.005 each were allotted during the year ended 30 April 2015 at a premium as shown below:

On 23 April 2014, the Company entered into a share for share exchange agreement with all of the shareholders of Rosslyn Analytics Ltd as at that date, pursuant to which the Company acquired the entire issued share capital in Rosslyn Analytics Ltd in consideration for the allotment of, in aggregate, 28,756,752 ordinary shares and 16,346,032 A preference shares. The Rosslyn Analytics Ltd shareholders were allotted eight ordinary shares of £0.005 each for each ordinary share of £0.0001 held by them in Rosslyn Analytics Ltd, and eight A preference shares of £0.005 each for each A preference share of £0.0001 held by them in Rosslyn Analytics Ltd, with the exception of one shareholder who was allotted two fewer ordinary shares of £0.005 each to take account of his holding the two issued shares in the Company on the date thereof. The ordinary shares in the Company had the same rights and were subject to the same obligations as the ordinary shares in Rosslyn Analytics Ltd immediately prior to the share for share exchange, and the A preference shares had the same rights and were subject to the same obligations as the A preference shares in Rosslyn Analytics Ltd immediately prior to the share for share exchange.

By special resolution dated 24 April 2014, with effect immediately prior to listing on 29 April 2014, each of the 16,346,032 A preference shares of £0.005 each in issue were re-designated as ordinary shares of £0.005 each.

Upon the placing on AIM, 30,303,030 ordinary shares of £0.005 each were allotted at a price including premium of £0.33 per share.

Allotted during December 2014

40,000 ordinary shares of £0.005 each at £0.008575 per share.

19. Leasing agreements

The minimum lease payments for the rental of office premises and equipment under non-cancellable operating leases fall as follows:

	2015 £	2014 €
Within one year	108,848	60,000
Between one and five years	136,060	135,000
	244,908	195,000

20. Related party disclosures

During the year, the Group paid IQ Capital Directors Nominees Ltd, a Group Director during the year, £nil (2014: £33,727) for monthly management services provided. The agreement was undertaken at arm's length.

During the prior year, the Group received an interest-bearing loan from Chairman J E O'Hara as described further in note 17.

The Group entered into a nominated adviser and broker agreement and a placing agreement with Cenkos. On 6 November 2013, Cenkos was paid a commission of £80,002 in aggregate in connection with services provided to the Group relating to the private placing of shares, of which the amount was used by Cenkos to subscribe for 26,173 A preference shares. On 11 December 2013, Cenkos became entitled to payment of commission in the amount of £36,000 in aggregate in connection with services provided to the Group relating to the private placing of shares. A payment was made to Cenkos on 29 April 2014 of £772,815 in respect of services associated with the IPO.

for the year ended 30 April 2015

20. Related party disclosures continued

FHM Reid provided a short-term loan in the amount of £nil (2014: £50,000) to the Group, which has been repaid in full without interest.

T Cocks, the father of a shareholder of the Company, provided a short-term loan in the amount of £nil (2014: £75,000) to the Group, which has been repaid in full without interest.

In 2014 the Group granted a warrant to subscribe for 200,000 ordinary shares to T Cocks at an exercise price per share of 38.208425p. This warrant expires three years after the initial listing date, 29 April 2014.

21. Ultimate controlling party

There was no ultimate controlling party as at 30 April 2015 or 30 April 2014.

22. Financial instruments

Categories of financial instrument	2015 €'000	2014 €'000
Current		
Trade and other receivables - loans and receivables	1,422	862
Trade and other receivables – non-financial assets	_	_
	1,422	862
Cash and cash equivalents- loans and receivables	4,712	9,019
Total loans and receivables	6,134	9,881
Trade and other payables – other financial liabilities at amortised cost	1,704	2,118
Trade and other payables – non financial liabilities	_	_
	1,704	2,118

Financial risk management

The Group's activities expose it to a variety of financial risks: market risk (primarily foreign exchange risk and interest rate risk), credit risk and liquidity risk. The Group's overall risk management programme focuses on the unpredictability of markets and seeks to minimise potential adverse effects on the Group's financial performance. Risk management is carried out by the Board and their policies are outlined below.

a) Market risk

Foreign exchange risk

The Group is exposed to translation and transaction foreign exchange risk as it operates within the USA and other countries around the world and therefore transactions are denominated in Sterling, Euro, US Dollars and other currencies. The Group policy is to try and match the timing of the settlement of sales and purchase invoices so as to eliminate, as far as possible, currency exposure.

The Group does not hedge any transactions and foreign exchange differences on retranslation of foreign currency monetary assets and liabilities are taken to the income statement.

The carrying value of the Group's foreign currency denominated assets and liabilities are set out below:

	2015	2015		
	Assets £'000	Liabilities £'000	Assets £'000	Liabilities £'000
US Dollars	367	233	17	207
Euros	3	3	_	_
	370	236	17	207

The majority of the group's financial assets are held in Sterling but movements in the exchange rate of the US Dollar and the Euro against Sterling have an impact on both the result for the year and equity. The Group considers its most significant exposure is to movements in the US Dollar.

Sensitivity to reasonably possible movements in the US Dollar exchange rate can be measured on the basis that all other variables remain constant. The effect on profit and equity of strengthening or weakening of the US Dollar in relation to sterling by 10% would result in a movement of \pm £32,000 (2014: \pm £24,000).

Interest rate risk

As the Group carries no borrowings the directors consider that there is no significant interest rate risk.

22. Financial instruments continued

b) Credit risk

Credit risk refers to the risk that a counterparty will default on its contractual obligations resulting in financial loss to the Group. In order to minimise this risk the Group endeavours only to deal with companies which are demonstrably creditworthy and this, together with the aggregate financial exposure, is continuously monitored. The maximum exposure to credit risk is the value of the outstanding amount of £1,203,747 (2014: £714,091).

Provision of services by members of the Group results in trade receivables which the management consider to be of low risk, other receivables are likewise considered to be low risk. The management do not consider that there is any concentration of risk within either trade or other receivables. No trade or other receivables have been impaired.

Credit risk on cash and cash equivalents is considered to be small as the counterparties are all substantial banks with high credit ratings. The maximum exposure is the amount of the deposit.

c) Liquidity risk

The Group currently holds cash balances in Sterling, US Dollars and Euros to provide funding for normal trading activity. The Group also has access to additional equity funding and, for short term flexibility, overdraft facilities would be arranged with the Group's bankers. Trade and other payables are monitored as part of normal management routine. Liabilities are disclosed as follows:

2015	Within 1 year £'000	One to two years £'000	Two to five years £'000	Over five years £'000
Trade payables	257	_	_	_
Accruals	1,360	-	_	_
Other	87	_	_	_
2014	Within 1 year £'000	One to two years £'000	Two to five years £'000	Over five years £'000
Trade payables	892	_	_	_
Accruals	965	_	_	_
Other	57	_	_	_

Capital risk management

The Group's objectives when managing capital are to safeguard the Group's ability to continue as a going concern in a volatile and tight credit economy.

The Group will also seek to minimise the cost of capital and attempt to optimise the capital structure, which currently means maintaining equity funding and keeping debt levels to insignificant amounts of lease funding. Share capital and premium together amount to £8,892 (see page 27).

Whilst the group does not currently pay dividends it is part of the capital strategy to provide returns for shareholders and benefits for other members in the future. However, the Group is planning growth and it will continue to be important to maintain the Groups credit rating and ability to borrow should acquisition targets become available.

Capital for further development of the Group's activities will, where possible, be achieved by share issues and not by carrying significant debt.

for the year ended 30 April 2015

23. Share-based payment transactions

The Directors approved the allocation of share-based payments to various staff members ahead of listing to help align employee interests with shareholder returns. Details of the share-based payment arrangement are described below:

Type of arrangement	Enterprise Management Incentive Sche		
Date granted	31 October 2014		
Number granted	679,516		
Contractual life	10 years		
Number of employees in scheme	27		
Vesting conditions		,	Vest on grant
Enterprise Management Incentive Scheme – number of stock options	2015	2014	Weighted average exercise price
Outstanding at start of year	1,156,000	_	0.0443p
Granted	679,516	1,156,000	0.33p
Forfeited/cancelled	(104,000)	_	0.01p
Exercised	(40,000)	_	0.01p
Outstanding at end of year	1,691,516	1,156,000	0.1372p

During the year, the Group recognised an expense of £nil (2014: £329,000) in relation to the scheme.

Based on the Black Scholes options pricing model, the charge on vesting is immaterial for those options issued during the year.

Independent auditor's report

to the members of Rosslyn Data Technologies plc

We have audited the parent company financial statements of Rosslyn Data Technologies plc for the year ended 30 April 2015 which comprise the company balance sheet, the reconciliation of movements in shareholders' funds and the related notes. The financial reporting framework that has been applied in their preparation is applicable law and United Kingdom Accounting Standards (United Kingdom Generally Accepted Accounting Practice).

This report is made solely to the company's members, as a body, in accordance with Chapter 3 of Part 16 of the Companies Act 2006. Our audit work has been undertaken so that we might state to the company's members those matters we are required to state to them in an auditor's report and for no other purpose. To the fullest extent permitted by law, we do not accept or assume responsibility to anyone other than the company and the company's members as a body, for our audit work, for this report, or for the opinions we have formed.

Respective responsibilities of directors and auditor

As explained more fully in the Directors' Responsibilities Statement, the directors are responsible for the preparation of the parent company financial statements and for being satisfied that they give a true and fair view. Our responsibility is to audit and express an opinion on the parent company financial statements in accordance with applicable law and International Standards on Auditing (UK and Ireland). Those standards require us to comply with the Auditing Practices Board's Ethical Standards for Auditors.

Scope of the audit of the financial statements

A description of the scope of an audit of financial statements is provided on the Financial Reporting Council's website at www.frc.org.uk/auditscopeukprivate.

Opinion on financial statements

In our opinion the parent company financial statements:

- give a true and fair view of the state of the company's affairs as at 30 April 2015;
- have been properly prepared in accordance with United Kingdom Generally Accepted Accounting Practice; and
- have been prepared in accordance with the requirements of the Companies Act 2006.

Opinion on other matter prescribed by the Companies Act 2006

In our opinion the information given in the Strategic Report and Directors' Report for the financial year for which the financial statements are prepared is consistent with the parent company financial statements.

Matters on which we are required to report by exception

We have nothing to report in respect of the following matters where the Companies Act 2006 requires us to report to you if, in our opinion:

- adequate accounting records have not been kept by the parent company, or returns adequate for our audit have not been received from branches not visited by us; or
- the parent company financial statements are not in agreement with the accounting records and returns; or
- certain disclosures of directors' remuneration specified by law are not made; or
- we have not received all the information and explanations we require for our audit.

Other matter

We have reported separately on the group financial statements of Rosslyn Data Technologies plc for the year ended 30 April 2015.

Nicholas Page

Senior Statutory Auditor for and on behalf of Grant Thornton UK LLP Statutory Auditor, Chartered Accountants Gatwick

16 September 2015

Company balance sheet as at 30 April 2015

Registered number: 08882249

		As at 30 April 2015	As at 30 April 2014
	Note	£	£
Assets			
Fixed assets			
Investments	E	8,725,514	8,725,514
		8,725,514	8,725,514
Current assets			
Debtors	F	126,488	176,498
Cash at bank and in hand	G	106,426	8,948,605
		232,914	9,125,103
Total assets		8,958,428	17,850,617
Liabilities			
Current liabilities			
Creditors: amounts falling due within one year	Н	(45,156)	(8,957,815)
Total liabilities		(45,156)	(8,957,815)
Net assets		8,913,272	8,892,802
Capital and reserves			
Called up share capital	1	377,229	377,029
Share premium account		8,515,916	8,515,773
Profit and loss account		20,127	_
Total shareholders' funds		8,913,272	8,892,802

The notes on pages 48 to 51 form part of these financial statements.

The financial statements were approved by the Board of Directors on 16 September 2015 and were signed on its behalf by:

Charles Clark

Chief Executive Officer

16 September 2015

Company reconciliation of movements in shareholders' funds

for the year ended 30 April 2015

Balance at 30 April 2015		377,229	8,515,916	20,127	8,913,272
Profit for the year		_	_	20,127	20,127
Issue of share capital	1	200	143	_	343
Balance at 1 May 2014		377,029	8,515,773	_	8,892,802
	Note	Called up share capital £	Share premium account £	Profit and loss account £	Total equity £

Notes to the Company's financial statements

for the year ended 30 April 2015

A. General information

Rosslyn Data Technologies Ltd was incorporated on 7 February 2014 and on 24 April 2014 converted from a private limited company to Rosslyn Data Technologies plc (the "Company").

Rosslyn Data Technologies plc is a company incorporated and domiciled in the UK. The address of the registered office is 25 Eccleston Place, London SW1W 9NF. The Group's principal activity is the provision of management services.

The principal accounting policies adopted in the preparation of the Company's financial information are set out below. The policies have been consistently applied to all the periods presented.

B. Accounting policies

Basis of preparation

The financial statements have been prepared and approved by the Directors in accordance with United Kingdom Generally Accepted Accounting Practice (UK GAAP) and the Companies Act 2006. The financial statements have been prepared under the historical cost convention.

The preparation of the financial statements in conformity with UK GAAP requires the use of certain critical accounting estimates and requires management to exercise its judgement in the process of applying the Group's accounting policies. It also requires the use of assumptions that affect the reported amounts of assets and liabilities and disclosure of contingent assets and liabilities at the date of the financial statements and the reported amounts of revenues and expenses during the reporting period. Although these estimates are based on management's best knowledge of current events and actions, actual results may ultimately differ from those estimates.

Going concern

The Company financial statements have been prepared on a going concern basis in accordance with the basis of preparing the Group financial statements on a going concern basis.

Tavation

Taxation comprises current and deferred tax. Current tax is the expected tax payable (or recoverable) for the current period, using tax rates enacted or substantively enacted at the statement of financial position date.

Except as otherwise required by accounting standards, full provision without discounting is made for all deferred taxation timing differences which have arisen but not reversed at the statement of financial position date. Timing differences arise when items of income and expenditure are included in tax computations in periods which are different from their inclusion in the financial statements. A deferred tax asset is recognised only to the extent that it is probable that future taxable profits will be available against which the asset can be used.

Deferred tax assets and liabilities are measured at the tax rate that is expected to apply to the period when the asset is realised or the liability is settled, based on the rates that have been enacted or substantively enacted at the statement of financial position date.

Cash at bank and in hand

Cash and cash equivalents are defined as cash in hand, demand deposits and short-term, highly liquid investments readily convertible to known amounts of cash and subject to insignificant risk of changes in value.

Financial assets

Impairment of financial assets

Impairment provisions are recognised when there is objective evidence (such as significant financial difficulties on the part of the counterparty or default or significant delay in payment) that the Company will be unable to collect all of the amounts due under the terms receivable, the amount of such a provision being the difference between the net carrying amount and the present value of the future expected cash flows associated with the impaired receivable.

For debtors, which are reported net, such provisions are recorded in a separate provision account with the loss being recognised within other operating costs in the profit and loss account. On confirmation that the trade receivable will not be collectable, the gross carrying value of the asset is written off against the associated provision.

Investments

Investments are stated at cost less provision for diminution in value. The carrying amounts of the Company's investments are reviewed for impairment when events or changes in circumstances indicate that the carrying amount of the investment may not be recoverable. If such an indication exists, the investment's recoverable amount is estimated. An impairment loss is recognised in the statement of comprehensive income whenever the carrying amount of an investment exceeds its recoverable amount.

B. Accounting policies continued

Share capital and share premium

Ordinary shares are classified as equity.

Share premium is the amount subscribed for share capital in excess of nominal value less any costs directly attributable to the issue of new shares.

Incremental costs directly attributable to the issue of new shares are shown in share premium as a deduction from the proceeds.

Provisions

A provision is recognised in the statement of financial position when the Company has a present legal or constructive obligation as a result of a past event, and it is probable that an outflow of economic benefits will be required to settle the obligation. If the effect is material, provisions are discounted at a rate that reflects current market assessments of the time value of money and, when appropriate, the risks specific to the liability. The increase in the provision due to passage of time is recognised in finance costs.

C. Result of parent company

As permitted by Section 408 of the Companies Act 2006, the income statement of the Company is not presented as part of these financial statements. The Company's result for the financial period is £20,127 (2014: £nil).

D. Employees and Directors

The Executive Directors commenced employment with the Company on 29 April 2014. Remuneration costs have been recharged to Rosslyn Analytics Ltd.

E. Investments

Shares in subsidiary ${\mathfrak k}$
8,725,514
8,725,514
8,725,514
8,725,514

Principal subsidiary undertakings of the Company

The Company owns directly the whole of the issued and fully paid ordinary share capital of its subsidiary undertaking. The principal undertakings of the Company at 30 April 2015 are presented below:

		Country of		Proportion of ordinary shares
Subsidiary	Nature of business	incorporation	Cost	held by Company
Rosslyn Analytics Ltd	Provision of data analytics using a proprietary technology	UK	£8,725,514	100%
Rosslyn Analytics, Inc.	Provision of data analytics using a proprietary technology	US	_	

Rosslyn Analytics, Inc. is a wholly owned subsidiary of Rosslyn Analytics Ltd.

F. Trade and other receivables

	2015 £	2014 £
VAT 29	,931	64,907
Amounts owed by Group undertakings 96	,557	111,591
126	,488	176,498

 $\label{lem:mounts} Amounts owed by Group undertakings are interest free and repayable upon demand.$

Notes to the Company's financial statements continued

for the year ended 30 April 2015

G. Cash at bank and in hand

o. cash at bank and in hand			2015 £	2014 £
Cash at bank			106,426	8,948,605
H. Creditors: amounts falling due w	ithin one year		2015 €	2014 £
Trade creditors			3,216	399,400
Amounts owed to Group undertaking	ngs		_	8,500,000
Accruals and deferred income			25,000	49,415
Other creditors			_	9,000
Social security and other taxes			16,940	_
			45,156	8,957,815
I. Called up share capital Allotted, issued and fully paid			2015	2014
Number 75 / / 5 01 / (201 / 75 / 05 01 /)	Class	Nominal value	£ 277 220	277.020
75,445,814 (2014: 75,405,814)	Ordinary shares	£0.005 (2014: £0.005)	377,229	377,029

On 23 April 2014, the Company entered into a share for share exchange agreement with all of the shareholders of Rosslyn Analytics Ltd as at that date, pursuant to which the Company acquired the entire issued share capital in Rosslyn Analytics Ltd in consideration for the allotment of, in aggregate, 28,756,752 ordinary shares and 16,346,032 A preference shares. The Rosslyn Analytics Ltd shareholders were allotted eight ordinary shares of £0.005 each for each ordinary share of £0.0001 held by them in Rosslyn Analytics Ltd, and eight A preference shares of £0.005 each for each A preference share of £0.0001 held by them in Rosslyn Analytics Ltd, with the exception of one shareholder who was allotted two fewer ordinary shares of £0.005 each to take account of his holding the two issued shares in the Company on the date thereof. The ordinary shares in the Company had the same rights and were subject to the same obligations as the ordinary shares in Rosslyn Analytics Ltd immediately prior to the share for share exchange, and the A preference shares had the same rights and were subject to the same obligations as the A preference shares in Rosslyn Analytics Ltd immediately prior to the share for share exchange.

By special resolution dated 24 April 2014, with effect immediately prior to listing on 29 April 2014, each of the 16,346,032 A preference shares of £0.005 each in issue were re-designated as ordinary shares of £0.005 each.

Upon the placing on AIM, 30,303,030 ordinary shares of £0.005 each were allotted at a price including premium of £0.33 per share.

Allotted during December 2014

40,000 ordinary shares of £0.005 each at £0.008575 per share.

J. Related party disclosures

In 2014 the Company granted a warrant to subscribe for 200,000 ordinary shares to T Cocks, the father of a Director of the Company, at an exercise price of 38.208425p per share.

Included within debtors is an amount of £96,557 (2014: £111,591) due from Rosslyn Analytics Ltd, a subsidiary company. This amount is made up of recharged costs.

Included within creditors is an amount of £nil (2014: £9,000) due to Cenkos Securities plc in relation to an overpayment to the Company. This amount was repaid on 2 May 2014.

Included within creditors is an amount of £nil (2014: £8,500,000) due to Rosslyn Analytics Ltd as described in note H.

K. Ultimate controlling party

There was no ultimate controlling party as at 30 April 2015.

L. Financial risk management

The Company's activities expose it to a variety of financial risks: credit risk, liquidity risk and capital risk.

Risk management is carried out by the Board of Directors. The Company uses financial instruments to provide flexibility regarding its working capital requirements and to enable it to manage specific financial risks to which it is exposed. Transactions are only undertaken if they relate to actual underlying exposures and hence cannot be viewed as speculative.

a. Foreign exchange risk

The Company is not exposed to foreign exchange risk.

b. Interest rate risk

The Company is not exposed to interest rate risk.

c. Credit risk

The Company trades almost exclusively with its subsidiaries. The credit risk for the Company reflects the risks for the Group. These risks are set out in the Group financial statements.

d. Liquidity risk

Cash flow forecasting is performed by management, which monitors rolling forecasts of the Company's liquidity requirements to ensure it has sufficient cash to meet operational needs.

e. Capital risk

The aim of the Company is to maintain sufficient funds to ensure it has adequate working capital to conduct its business operations. It achieves this by either borrowing or raising equity capital from shareholders.

Notice of Annual General Meeting

Notice is hereby given to the shareholders of Rosslyn Data Technologies plc (the "Company") that the Annual General Meeting of the Company will be held at The Viceroy Room, The Grosvenor Hotel, 101 Buckingham Palace Road, London SW1W 0SJ on 28 October 2015 at 11.00am. Shareholders will be asked to consider and, if thought fit, to pass the following resolutions (the "Resolutions"), of which Resolutions 1 to 7 will be proposed as ordinary resolutions and Resolution 8 will be proposed as a special resolution.

Please note that additional information concerning the proposed Resolutions is included in the explanatory notes which accompany and form part of this Notice of Annual General Meeting.

Ordinary resolutions

- To receive and consider the Company's annual financial statements, together with the Report of the Directors and of the auditor of the Company, for the year to 30 April 2015.
- 2. To re-appoint Grant Thornton UK LLP as auditor of the Company to hold office from the conclusion of this meeting until the conclusion of the next Annual General Meeting of the Company.
- 3. To authorise the Directors of the Company to determine the auditor's remuneration.
- 4. To elect Roger Bullen, who retires as a Director having been appointed since the last Annual General Meeting as a Director of the Company.
- 5. To re-elect Charles Clark, who retires as a Director by rotation, as a Director of the Company.
- 6. To re-elect Edward Stacey, who retires as a Director by rotation, as a Director of the Company.
- 7. That in accordance with the Section 551 of the Companies Act 2006 (the "2006 Act") the Directors of the Company be and are generally and unconditionally authorised to exercise all the powers of the Company to allot ordinary shares of £0.005 each in the Company, or to grant rights to subscribe for or to convert any security into shares in the Company provided that the power hereby granted shall be limited to ordinary shares:
 - 7.1 up to a maximum nominal amount of £9,460 (in pursuance of the exercise of outstanding options and warrants granted by the Company prior to the date hereof but for no other purpose);
 - 7.2 up to an aggregate nominal amount of £19,000 (in addition to the authority conferred in sub paragraph 7.1 above) for the grant or award of further share options or warrants but for no other purpose; and

7.3 up to an aggregate nominal value of £37,723 (in addition to the authorities conferred in sub paragraphs 7.1 and 7.2 above) representing approximately 10% of the Company's issued share capital, provided that these authorities, unless duly renewed, varied or revoked by the Company, will expire on the date which is 15 months from the date of the passing of this resolution or, if earlier, the conclusion of the next Annual General Meeting of the Company to be held after the passing of this resolution, save that the Company may, before such expiry, make offers or agreements which would or might require shares in the Company to be allotted after such expiry and the Directors may allot shares in the Company in pursuance of such an offer or agreement notwithstanding that the authority conferred by this resolution has expired.

The authority granted pursuant to this resolution is subject to such exclusions or other arrangements as the Directors may deem necessary or expedient in relation to fractional entitlements, record dates, legal or practical problems in or under the laws of any territory or the requirements of any applicable regulatory body or stock exchange.

This resolution revokes and replaces all unexercised powers previously granted to the Directors to allot relevant securities but without prejudice to any allotment of shares or grant of rights already made, offered or agreed to be made, pursuant to such authorities.

Special resolution

8. That subject to and conditional on the passing of Resolution 7, the Directors of the Company be and are hereby authorised pursuant to Section 570 of the 2006 Act to allot equity securities (within the meaning of Section 560 of the 2006 Act) for cash as if Section 561(1) of the 2006 Act did not apply to any such allotment provided that this authority shall be limited to the allotment of shares pursuant to the authorities contained in Resolution 7. This authority, unless duly renewed, varied, or revoked by the Company, will expire on the date which is 15 months from the date of the passing of this resolution or, if earlier, the conclusion of the next Annual General Meeting of the Company to be held after the passing of this resolution, save that the Company may before such expiry make any offer or enter into any agreement which would or might require equity securities to be allotted, or treasury shares sold, after such expiry and the Directors may allot equity securities in pursuance of any such offer or agreement as if the authority conferred by this resolution had not expired.

By order of the Board

F&L CoSec Limited

Company Secretary Rosslyn Data Technologies plc 25 Eccleston Place London SW1W 9NF 16 September 2015

Explanatory notes to the Annual General Meeting notice

The following notes have been prepared to provide members with information to assess the merits of the resolutions contained within the notice of Annual General Meeting (the "Notice of Annual General Meeting") convening the Annual General Meeting of the Company to be held at The Viceroy Room, The Grosvenor Hotel, 101 Buckingham Palace Road, London SW1W 0SJ on 28 October 2015 at 11.00am. Capitalised terms used in these notes shall bear the meanings given to them in the Notice of Annual General Meeting.

Resolution 1 - To receive the annual financial statements (ordinary resolution)

The Directors will present their report, the Auditor's Report and the audited financial statements for the financial year ended 30 April 2015 to the meeting. This gives shareholders an opportunity to ask questions on the contents and on the performance of the Company generally.

Resolutions 2 and 3 - Re-appointment of the auditor and setting the auditor's remuneration (ordinary resolutions)

The Company is required to appoint an auditor at each general meeting at which accounts of the Company are laid before the members of the Company. Grant Thornton UK LLP has indicated its willingness to be re-appointed as auditor of the Company and accordingly Resolution 2 proposes that Grant Thornton UK LLP be re-appointed as auditor of the Company. Resolution 3 gives the Directors the authority, in accordance with standard practice, to negotiate and agree the remuneration of the auditor. In practice the Audit Committee will consider and approve the audit fees on behalf of the Board.

Resolutions 4 to 6 - Election of Directors (ordinary resolutions)

The Company's Articles of Association require that any Director appointed by the other Directors of the Company shall retire at the next Annual General Meeting of the Company and also provide that each Director so retiring shall be eligible for re-appointment. Accordingly, Roger Bullen is retiring, and, being eligible, offers himself for election. The Company's Articles of Association also require one third of Directors to retire by rotation. Accordingly Charles Clark and Edward Stacey are retiring and, being eligible, offer themselves for re-election. Biographical details of each Director can be found within the annual report for the year ending 30 April 2015. The Directors believe that the Board continues to maintain an appropriate balance of knowledge and skills and that the Non-Executive Directors are independent in character and judgement. Accordingly all the Directors recommend that all other Directors be re-elected; however, no Director makes any recommendation in respect of himself.

Resolution 7 - Authorisation to allot relevant securities (ordinary resolution)

Under Section 551 of the 2006 Act, the Directors of the Company require the authority of the shareholders of the Company to be able to issue shares in the capital of the Company. This resolution gives authority to the Directors of the Company to allot ordinary shares of £0.005 each in the capital of the Company. Resolution 7.1 allows the Directors to allot ordinary shares in respect of share options and warrants already in existence. Resolution 7.2 permits the Directors to further allot shares up to an aggregate nominal value of £18,850, approximately 5% of the Company's issued share capital. Resolution 7.3 permits Directors to allot shares up to an aggregate nominal value of £37,700, representing approximately 10% of the Company's issued share capital. Any further issues of share capital over and above these amounts would require the Directors to seek a fresh approval from shareholders.

Unless revoked, varied or extended, the Directors' authorities granted pursuant to this resolution will expire on the earlier of the date which is 15 months after the resolution is passed and the conclusion of the next Annual General Meeting of the Company.

Resolution 8 - Disapplication of statutory pre-emption rights (special resolution)

This resolution gives the Directors of the Company the authority to allot equity securities on a non pre-emptive basis solely for the purposes of an allotment of shares in the Company pursuant to an authority given by Resolution 7. It will disapply the statutory pre-emption rights for such allotments until the earlier of the date which is 15 months after the resolution is passed and the conclusion of the next Annual General Meeting of the Company.

Explanatory notes to the Annual General Meeting notice continued

Further notes

Annual financial statements

The Company's annual financial statements, together with the Report of the Directors and of the auditor, are available to download from the Investors page of the Company's website (www.rosslynanalytics.com). Shareholders for whom a current address is held will also receive a copy by post.

Right to ask questions at the Annual General Meeting (AGM)

Any member attending the meeting has the right to ask questions. The Company must cause to be answered any such question being related to the business being dealt with at the meeting but no such answer need be given if:

- 1) to do so would interfere unduly with the meeting or cause confidential information to be disclosed;
- 2) the answer has already been given on a website in the form of an answer to a question; or
- 3) it is not in the interests of the Company or the good order of the meeting to be answered.

Shareholders entitled to vote

Pursuant to Regulation 41 of the Uncertificated Securities Regulations 2001, the Company specifies that only holders of ordinary shares of £0.005 registered in the Company's register of members at 6.00pm on 26 October 2015 (or, if the Annual General Meeting is adjourned, 6.00pm two days prior to the time fixed for the adjourned Annual General Meeting) shall be entitled to attend and vote at the Annual General Meeting in respect of the number of shares registered in their names at that time. Any changes to the Company's register of members after such time shall be disregarded in determining the rights of any person to attend or vote at the Annual General Meeting.

Appointment of proxies

- 1. You are entitled to appoint one or more proxies of your own choice to exercise all or any of your rights to attend, speak and vote at the meeting. A proxy need not be a member of the Company but must attend the meeting in order to represent you. If you appoint more than one proxy, each proxy must be appointed to exercise the rights attached to a different share or shares held by you. You can only appoint proxies using the procedures set out in these notes.
- 2. If you wish to appoint a proxy other than the Chairman of the meeting, please insert their full name in the space provided and delete the words "the Chairman of the meeting or". Please initial any such alteration. If you hold more than one share you may appoint more than one proxy provided each proxy holder is appointed to exercise rights attached to different shares. A separate form of proxy must be deposited for each proxy appointed. If the proxy is being appointed in relation to less than your full voting entitlement, please enter in the box next to the name of the proxy the number of shares in relation to which they are authorised to act as your proxy; if you sign and return the form and leave this box blank your proxy will be deemed to be authorised in respect of your full voting entitlement.
- 3. To appoint more than one proxy, you may photocopy the form. Please state clearly on each proxy form the number of shares in relation to which the proxy is appointed. Please therefore indicate in the box next to the name of the proxy the number of shares in relation to which they are authorised to act as your proxy. Please also indicate by ticking the box provided if the proxy instruction is one of multiple instructions being given. All forms must be signed and should be returned together in the same envelope. A failure to specify the number of shares each proxy appointment relates to or specifying a number in excess of those held by the member may result in the proxy appointment being invalid.
- 4. Completion and return of the form of proxy will not preclude you from attending and voting at the meeting in person if you wish. If you do attend the meeting in person, your proxy appointments will automatically be terminated.
- 5. If you want your proxy to vote in a certain way on the resolutions specified please indicate with an "X" in the appropriate boxes. If you fail to select any of the given options your proxy can vote as he or she chooses or can decide not to vote at all. Your proxy can also do this on any other business which may come before the meeting, including amendments to resolutions and any procedural business.
- 6. The "withheld" option on this form of proxy is provided to enable you to instruct your proxy not to vote on any particular resolution. However, a vote withheld is not a vote in law and will not be counted in the calculation of the votes "for" or "against" a resolution.
- 7. In the case of a corporation, this form of proxy must be executed under its common seal or signed on its behalf by its duly authorised officer, attorney or other person authorised to sign.
- 8. In the case of joint holders, the signature of any one holder will be sufficient but the names of all the joint holders should be stated. The vote of the senior joint holder who tenders a vote, whether in person or by proxy, shall be accepted to the exclusion of the votes of other joint holders, and, for this purpose, seniority shall be determined by the order in which the names stand in the register of members in respect of the joint holding.
- 9. To be valid the form of proxy must be completed and signed and received, together with any power of attorney or other authority under which it is signed, by post or (during normal business hours only) by hand to Capita Asset Services, PXS, 34 Beckenham Road, Beckenham BR3 4TU no later than 11.00am on 26 October 2015 (or, in the event that the meeting is adjourned, no later than 11.00am two days prior to the time of any adjourned meeting).

Further Notes continued

Appointment of proxies continued

- 10. If you wish to change your proxy instruction you should submit a new form of proxy. If you submit more than one valid form of proxy in respect of the same shares held by you, the form of proxy received last will take precedence, provided that any changes to proxy instructions received after the time and date specified in note 9 shall be disregarded.
- 11. If you wish to revoke your proxy appointment you must send a notice to that effect to the Company's registrars at the address set out in note 9 by the time and date set out in note 9. Any revocation notice received after that time and date will be disregarded.
- 12. You may not use any electronic address provided in your proxy form to communicate with the Company for any purposes other than those expressly stated.
- 13. Total voting rights as at 16 September 2015 in the issued share capital of the Company consist of 75,445,814 ordinary shares of £0.005 each, carrying one vote each. Therefore, the total number of voting rights of the Company as at 16 September 2015 is 75,445,814.
- 14. CREST members who wish to appoint a proxy or proxies through the CREST electronic proxy appointment service may do so for the Annual General Meeting of the Company to be held on 28 October 2015 and any adjournment(s) thereof by using the procedures described in the CREST Manual. CREST personal members or other CREST sponsored members, and those CREST members who have appointed a voting service provider, should refer to their CREST sponsors or voting service provider(s), who will be able to take the appropriate action on their behalf.

In order for a proxy appointment or instruction made by means of CREST to be valid, the appropriate CREST message (a "CREST Proxy Instruction") must be properly authenticated in accordance with Euroclear UK & Ireland Limited's specifications and must contain the information required for such instructions, as described in the CREST Manual. The message must be transmitted so as to be received by the Company's agent, Capita Asset Services (CREST participant ID: RA10), no later than 48 hours before the time appointed for the meeting. For this purpose, the time of receipt will be taken to be the time (as determined by the time stamp applied to the message by the CREST Application Host) from which the Company's agent is able to retrieve the message by enquiry to CREST in the manner prescribed by CREST.

CREST members and, where applicable, their CREST sponsor or voting service provider should note that Euroclear UK & Ireland Limited does not make available special procedures in CREST for any particular messages. Normal system timings and limitations will therefore apply in relation to the input of CREST Proxy Instructions. It is the responsibility of the CREST member concerned to take (or, if the CREST member is a CREST personal member or sponsored member or has appointed a voting service provider, to procure that his CREST sponsor or voting service provider takes) such action as shall be necessary to ensure that a message is transmitted by means of the CREST system by any particular time. In this connection, CREST members and, where applicable, their CREST sponsor or voting service provider are referred in particular to those sections of the CREST Manual concerning practical limitations of the CREST system and timings.

The Company may treat as invalid a CREST Proxy Instruction in the circumstances set out in Regulation 35(5)(a) of the Uncertificated Securities Regulations 2001.

Corporate bodies

A corporate body may appoint an individual as its representative to exercise any of the powers the body may exercise at meetings of the Company's shareholders. The representative should bring to the meeting evidence of his or her appointment, unless it has previously been given to the Company.

Action to be taken

Shareholders will find enclosed with these notes and the Notice of Annual General Meeting a form of proxy for the Annual General Meeting. Whether or not you intend to attend the Annual General Meeting, you are requested to complete, sign and return the form of proxy in accordance with the instructions printed on it. The completed form of proxy should be returned by post or by hand to Capita Asset Services, PXS, 34 Beckenham Road, Beckenham BR3 4TU so as to arrive no later than 11.00am on 26 October 2015. The completion and return of a form of proxy will not preclude you from attending the meeting and voting in person should you wish to do so.

Recommendation

The Directors consider that each of the proposed Resolutions set out in the Notice of Annual General Meeting is in the best interests of the Company and its shareholders as a whole. Accordingly, the Directors unanimously recommend that you vote in favour of the Resolutions, as they and those connected with them intend to do in respect of their own beneficial shareholdings.

Shareholder information

Share listing

The Company's shares are listed on AIM.

Registrars

Capita Asset Services

34 Beckenham Road Beckenham BR3 4TU

Dividends

No dividends have been or will be recommended or declared for the year ended 30 April 2015.

AGM

The second AGM of the Company will be held on 28 October 2015 at 11.00am at The Viceroy Room, The Grosvenor, 101 Buckingham Palace Road, London SW1W 0SJ.

Registered in

England and Wales

Company number

08882249

EPIC/TIDM

RDT

ISIN

GB00BKKX5CP01

Registered office

25 Eccleston Place London SW1W 9NF

Company Secretary

F&L CoSec Limited

External auditor

Grant Thornton UK LLP

The Explorer Building Fleming Way Manor Royal Crawley RH10 9GT

Corporate brokers

Cenkos Securities plc

6.7.8 Tokenhouse Yard London EC2R 7AS

Solicitors

Rosenblatt Solicitors

9–13 St Andrew Street London EC4A 3AF

Rosslyn Data Technologies plc

25 Eccleston Place London SW1W 9NF

T: +44 (0) 203 285 8008

E: investors@rosslyndatatechnologies.com